

CHCRUS

This is the accepted manuscript made available via CHORUS. The article has been published as:

Tuning a random-field mechanism in a frustrated magnet

Shashikant Singh Kunwar, Arnab Sen, Thomas Vojta, and Rajesh Narayanan Phys. Rev. B **98**, 024206 — Published 31 July 2018 DOI: 10.1103/PhysRevB.98.024206

Tuning a random field mechanism in a frustrated magnet

Shashikant Singh Kunwar,¹ Arnab Sen,² Thomas Vojta,³ and Rajesh Narayanan¹

¹Department of Physics, Indian Institute of Technology Madras, Chennai 600036, India.

²Department of Theoretical Physics, Indian Association for the Cultivation of Science, Jadavpur, Kolkata 700032, India.

³Department of Physics, Missouri University of Science and Technology, Rolla, Missouri 65409, USA.

(Dated: July 13, 2018)

We study the influence of spinless impurities on a frustrated magnet featuring a spin-density wave (stripe) phase by means of Monte Carlo simulations. We demonstrate that the interplay between the impurities and an order parameter that breaks a real-space symmetry triggers the emergence of a random-field mechanism which destroys the stripe-ordered phase. Importantly, the strength of the emerging random fields can be tuned by the repulsion between the impurity atoms; they vanish for perfect anticorrelations between neighboring impurities. This provides a novel way of controlling the phase diagram of a many-particle system. In addition, we also investigate the effects of the impurities on the character of the phase transitions between the stripe-ordered, ferromagnetic, and paramagnetic phases.

I. INTRODUCTION

Low-temperature phases of many-particle systems usually break one or several of the symmetries of the interactions spontaneously. This is well described by the concept of order parameters (OPs), quantities that vanish in the symmetric phase but are nonzero (and nonunique) in the symmetry-broken phase (see, e.g., Ref. 1). A simple example of an OP is the total magnetization which measures the degree to which the spin rotation symmetry is broken. In recent years, lots of attention has been attracted by phases that spontaneously break real-space symmetries in addition to spin, phase, or gauge symmetries, for example by rendering the x and y directions in a crystal inequivalent. Such phases include the chargedensity wave or stripe phases in cuprate superconductors, the Ising-nematic phases in the iron pnictides²⁻⁴, valence-bond-solids in quantum magnets⁵⁻⁷ and the crystalline phases of certain lattice-gas models of hard-core particles⁸.

Realistic materials always contain some quenched disorder or randomness in the form of vacancies, impurity atoms, random strains, and other types of imperfections. Consequently, the question of how such randomness affects different broken symmetries and thus different OPs is crucial for understanding the materials' behaviors (for recent reviews see, e.g., Refs. 9–11).

In this paper, we focus on the impact of random disorder on a phase that breaks a real space symmetry. To do so we turn our attention to a frustrated Ising model on a square lattice having ferromagnetic nearest-neighbor interactions and antiferromagnetic next-nearest-neighbor interactions. The disorder takes the form of spinless impurities or vacancies that dilute the magnetic lattice. The resulting Hamiltonian reads

$$H = -J_1 \sum_{\langle ij \rangle} \rho_i \rho_j S_i S_j - J_2 \sum_{\langle \langle ij \rangle \rangle} \rho_i \rho_j S_i S_j$$
(1)

where the $S_i = \pm 1$ are classical Ising variables, while $J_1 > 0$ and $J_2 < 0$ are the nearest-neighbor and next-

nearest-neighbor interactions, respectively. The ρ_i are quenched random variables that take the values 0 (vacancy) with probability p and 1 (site occupied by spin) with probability 1 - p. We consider both uncorrelated randomness for which the ρ_i are statistically independent and anticorrelated randomness for which repulsion between the impurities suppresses the simultaneous occupation of two nearest-neighbor sites by impurities.

In the absence of vacancies (p = 0), the phase diagram and the phase transitions of this system are wellunderstood (see Fig. 1 as well as Refs. 12-15 and references therein). At high temperatures, it features a conventional paramagnetic phase. Upon lowering the temperature, two distinct symmetry-broken phases appear. For $q = |J_2|/J_1 < 1/2$, the system enters a ferromagnetic (FM) low-temperature phase that breaks the Z_2 Ising symmetry but none of the real-space symmetries. For g > 1/2, in contrast, the low-temperature phase displays a stripe-like spin order that breaks not only the Ising symmetry but also the Z_4 rotation symmetry of the square lattice. The Hamiltonian (1) is therefore particulary well suited for our study of impurity effects on different OPs as it allows us to contrast an OP that does not break any real-space symmetries (the ferromagnetic OP) with one that does (the stripe OP).

The direct phase transition between the ferromagnetic and stripe phases as a function of g is of first order. Extensive numerical simulations^{13,14} have also established that the transition from the stripe phase to the paramagnetic phase is first order for $g < g^* \approx 0.67$. The line of first order transition terminates at g^* and gives rise to critical behavior in the Ashkin-Teller^{16,17} universality class¹⁸. Finally, the transition from the ferromagnetic phase to the high temperature paramagnetic phase is known to lie in the Ising universality class^{12–15}.

To analyze how the site dilution influences the frustrated Ising model (1), we perform extensive Monte Carlo simulations. We also determine the exact ground states of small plaquettes to understand the disorder effects microscopically. Our results are illustrated by the phase diagram shown in Fig. 1 and can be summarized as fol-

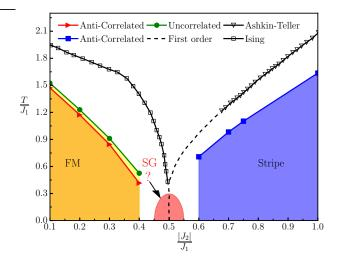


FIG. 1. Phase diagram of J_1 - J_2 Hamiltonian (1) for both uncorrelated and anti-correlated site dilution at an impurity concentration of p = 1/8 compared to the phase diagram of the undiluted system^{12,13}. For uncorrelated impurities, the emergent random field mechanism destroys the stripe-ordered phase. In contrast, this phase survives the introduction of anti-correlated disorder. The first-order phase boundaries of the clean model are depicted by dashed lines, the clean ferromagnet-to-paramagnet transition is marked by open squares; and the open triangles represent the Ashkin-Teller critical behavior^{16,17} for the stripe-to-paramagnet transition. The phase boundaries of the diluted system are marked by filled symbols.

lows. The ferromagnetic low-temperature phase survives moderate dilution with both uncorrelated and anticorrelated impurities but its Curie temperature T_c is suppressed (as is clearly seen in Fig. 1). In contrast, the stripe-ordered low-temperature phase is completely absent for uncorrelated impurities. This is caused by an effective random field for the stripe order that emerges due to the interplay of the impurities and the broken realspace symmetry. This emergent random field destroys the stripe order via domain formation^{19,20}. Importantly, the strength of the random fields can be controlled by the repulsion between the impurities: it completely vanishes if the repulsion prohibits the simultaneous occupation of nearest-neighbor sites by impurities. In this case of perfect local anticorrelations between the impurities, the stripe-ordered low-temperature phase survives, albeit with a depressed critical temperature T_c compared to the undiluted system. This tunable random-field mechanism is the main result of this paper. In addition, we demonstrate that the first-order phase transitions of the undiluted system are rounded by the disorder, in line with the Aizenmann-Wehr theorem^{21,22}. At low enough temperatures and close to q = 1/2, the combined effects of disorder and frustration might result in the formation of Spin Glass (SG) like order. However, we have not been able to identify such a phase beyond doubt in the temperature range we have been able to simulate.

In the rest of this paper, we discuss our simulations, explain the tunable random-field mechanism, and put our results into a broader perspective. The paper is organized in the following manner: Sec. II is dedicated to a description of the primary observables that we calculate via the Monte Carlo simulations. It also gives details of the system parameters. Sec. III focusses on the effect of impurities on the stripe phase. In Sec. IV, we describe the emergent random field mechanism that destabilizes the stripe phase. In this section, we also explain how the emergent random field mechanism can be tuned by introducing anticorrelations into the disorder distribution. Sec. V briefly describes the impact of dilution on the ferromagnetic phase. The fate of the various phase transitions under the influence of disorder is discussed in Sec. VI. We conclude with Sec. VII. Some technical details of our calculations are relegated to the Appendices.

II. MONTE CARLO SIMULATIONS

We employ standard single-spin flip Metropolis²³ simulations of the Hamiltonian (1). We study square lattices of linear sizes between L = 8 to 80, averaging the results over 500 to 1000 disorder configurations. Details of the simulation algorithm and parameter values can be found in Appendix A. The primary observables are the OPs for the ferromagnetic and stripe phases. The two-component stripe OP $\psi \equiv (\psi_x, \psi_y)$ is defined as^{14,15}

$$\psi_x = \frac{1}{L^2} \sum_i \rho_i S_i (-1)^{x_i}, \quad \psi_y = \frac{1}{L^2} \sum_i \rho_i S_i (-1)^{y_i}, \quad (2)$$

where (x_i, y_i) are the coordinates of site *i* whereas the ferromagnetic OP, i.e., the magnetization, reads

$$m = \frac{1}{L^2} \sum_{i} \rho_i S_i . \tag{3}$$

We also analyze the corresponding susceptibilities $\chi_S = L^2 \left[\langle \psi^2 \rangle - \langle |\psi| \rangle^2 \right] / T$ and $\chi_F = L^2 \left[\langle m^2 \rangle - \langle |m| \rangle^2 \right] / T$ as well as the Binder cumulants

$$U_{\rm S} = 2\left(1 - \frac{1}{2} \frac{\left[\langle \psi^4 \rangle\right]}{\left[\langle \psi^2 \rangle\right]^2}\right), \ U_{\rm F} = \frac{3}{2}\left(1 - \frac{1}{3} \frac{\left[\langle m^4 \rangle\right]}{\left[\langle m^2 \rangle\right]^2}\right). \tag{4}$$

Here, $[\cdots]$ denotes the average over disorder realizations whereas $\langle \cdots \rangle$ indicates the usual thermodynamic (Monte Carlo) average. The Binder cumulants are normalized such that they take the limiting values $U_{\rm F,S} \rightarrow 1$ deep in the corresponding ordered phases and $U_{\rm F,S} \rightarrow 0$ deep in the disordered phase. The crossing of the Binder cumulant curves for different system sizes yields the location of the phase transition. The Binder cumulant also allows us to determine the order of the transition: For a continuous transition, it is a monotonic function of temperature²⁴. At a first-order transition, in contrast, the Binder cumulant shows a minimum that becomes more pronounced

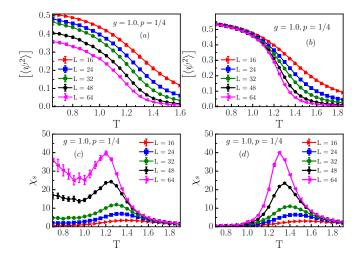


FIG. 2. Stripe order-parameter ψ and stripe susceptibility χ_S as functions of temperature T for frustration parameter g = 1, dilution p = 1/4 and several system sizes. Data for uncorrelated vacancies are shown in panels (a) and (c) whereas panels (b) and (d) show results for anti-correlated vacancies.

with increasing system $size^{25}$ and is caused by the existence of multiple peaks in the OP distribution. This non-monotonic temperature dependence can serve as an indicator of a first-order transition.

III. STRIPE PHASE

We now turn to the central question of this manuscript, the fate of the stripe phase upon introducing spinless impurities. Figure 2 depicts the stripe OP and the associated susceptibility for dilution p = 1/4, contrasting the cases of uncorrelated impurities and perfectly anticorrelated impurities (where the simultaneous occupation of nearest-neighbor sites by impurities is forbidden). The frustration parameter is $g = |J_2|/J_1 = 1$ for which the undiluted system features a stripe-ordered lowtemperature phase. Figure 2(a) shows that the stripe order-parameter at low temperatures decreases with increasing system size for the case of uncorrelated impurities. In this case, the stripe susceptibility shown in Fig. 2(c) develops a pronounced secondary peak at low temperatures. As suggested in Ref. 20, these observations indicate the absence of long-range stripe order in the thermodynamic limit. In contrast, in the case of anticorrelated disorder, the stripe order-parameter saturates at a size-independent nonzero value at low temperatures, as shown in Fig. 2(b). The corresponding stripe susceptibility, shown in Fig. 2(d), displays the conventional behavior associated with a continuous phase transition. These observations suggest that the stripe order survives in the case of anticorrelated impurities.

To provide further evidence, we compare the behavior of the stripe Binder cumulants $U_{\rm S}(T)$ for uncorre-

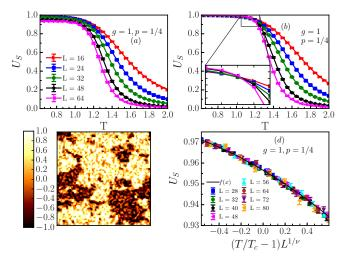


FIG. 3. Stripe Binder cumulant U_S vs. temperature T for frustration parameter g = 1, dilution p = 1/4 and several system sizes. Panel (a) shows data for uncorrelated impurities whereas results for anticorrelated impurities are presented in panel (b). Panel (c): Local nematic OP η_i for a single system of 100 × 100 sites, uncorrelated impurities with dilution p = 1/4, T = 0.55, and g = 1. Panel (d) shows the scaling collapse (with $\bar{\chi}^2 = 0.97$) of the stripe Binder cumulant for anticorrelated impurities and g = 1, p = 1/4.

lated and anticorrelated impurities. Figure 3 depicts the Binder cumulants for the same parameters used above, viz., p = 1/4 and g = 1. Focussing on Fig. 3(a), we see that for uncorrelated impurities, the Binder cumulant vs. temperature curves for different system sizes do not cross. With increasing size, the Binder cumulant shifts to smaller and smaller values, i.e., towards the disordered phase, confirming the absence of long-range stripe order for the case of uncorrelated impurities. The fate of the stripe phase can be further illustrated via the nematic OP $\eta = \psi_x^2 - \psi_y^2$ which measures the local preference for vertical vs. horizontal stripes. The color plot in Fig. 3(c) shows the *local* nematic OP for each 2×2 plaquette, clearly demonstrating competing domains of horizontal and vertical stripes, (see Appendix C).

In contrast, for the case of anticorrelated impurities, the stripe Binder cumulants for different system sizes do cross as evidenced in Fig. 3(b). This indicates the existence of a phase transitions and thus the survival of the stripe-ordered low-temperature phase. Estimates of the transition temperature T_c and the correlation length exponent ν can be obtained from finite-size scaling^{26,27} (for details, see Appendix B). Figure 3(d) shows the scaling collapse of the Binder cumulant in terms of the scaled variable $(T - T_c)L^{1/\nu}$, with $T_c = 1.1729(5)$ and $\nu = 1.26(3)$. The data collapse is very good; the underlying least-square fit has a reduced $\bar{\chi}^2 = 0.97^{28}$. Because our systems are only moderately large, the value of ν should be understood as an effective exponent rather than the true asymptotic exponent.

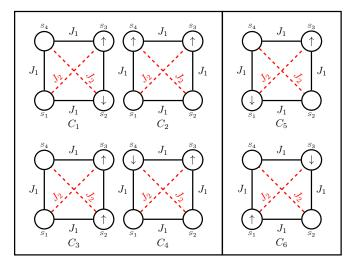


FIG. 4. Impurity configurations on 2×2 plaquettes illustrating the emergence of random-field disorder for the stripe OP (see text for further details).

IV. RANDOM FIELDS FROM SPINLESS IMPURITIES

To explain the absence of the stripe phase for uncorrelated impurities, we now demonstrate that the impurities induce effective random fields for the nematic OP $\eta = \psi_x^2 - \psi_y^2$. We focus on the ground state energies of small plaquettes of 2×2 sites as seen in Fig. 4. If impurities simultaneously occupy two vertical nearestneighbor sites (configurations C_1 and C_3 in Fig. 4), vertical stripes (configuration C_3) are favored over horizontal stripes (configuration C_1) as their ground state energy on the plaquette is lower by $-2J_1$. Analogously, if impurities occupy two horizontal nearest-neighbor sites (configurations C_2 and C_4), horizontal stripes (C_2) are favored over vertical stripes (C_4) . In contrast, configurations with either a single impurity or two impurities across the diagonal of a plaquette $(C_5 \text{ and } C_6)$ do not prefer one stripe orientation over the other.

This means that impurity configurations in which two impurities occupy nearest neighbor sites *locally* break the Z_4 lattice rotation symmetry. They thus act as random fields for the nematic OP η by locally preferring either the ψ_x or the ψ_y component of the stripe OP (2). As was argued by Imry and Ma¹⁹ in the context of the randomfield Ising model²⁹ and later proven rigorously²¹, random fields destroy the long-range ordered phase via domain formation. Monte Carlo evidence for domains was presented in Fig. 3(c).

The typical size L_D of these domains depends on the strength of the random fields and thus on the dilution p. In two dimensions, the dependence is expected to be exponential, $L_D \sim \exp(\text{const}/p^4)$, for small p^{29} . This implies that the domain size will exceed the system size for sufficiently small p, making the destruction of the long-range order unobservable.

The fact that a local preference for vertical or horizontal stripes only appears if two impurities occupy two nearest-neighbor sites can be used to tune the strength of the emerging random field mechanism. If the probability for nearest-neighbor pairs of impurities is reduced, for example because of a repulsive interaction between the impurities, fewer random fields appear in the system. In the limit of perfectly anticorrelated impurities where such pairs are completely forbidden, the random-field mechanism is switched off³⁰. This explains why our simulations showed that the stripe-ordered phase survives for anticorrelated impurities.

V. FERROMAGNETIC PHASE

In contrast to the stripe OP, the total magnetization does not break a real-space symmetry. Therefore, spinless impurities do not create random fields coupling to the ferromagnetic order. Instead, they act as much more benign random-mass or random- T_c disorder. Consequently, the ferromagnetic phase survives in the presence of impurities, be they uncorrelated or perfectly anticorrelated. However, the Curie temperature T_c is reduced compared to the undiluted system, as is shown in the phase diagram in Fig. 1.

VI. PHASE TRANSITIONS

We now turn to the phase transitions between the paramagnetic, ferromagnetic, and stripe phases. As explained in the Introduction, the transitions of the undiluted system are well understood^{12–15}. There is a direct first-order phase transition between the ferromagnetic and stripe phases at low temperatures. The transition between the ferromagnetic and paramagnetic phases is continuous and belongs to the 2D Ising universality class. Extensive numerical simulations have also established that the transition from the stripe phase to the paramagnetic phase is of first order for $0.5 < g < g^* \approx 0.67$. The line of first-order transition terminates at g^* and gives rise to critical behavior that belongs to the Ashkin-Teller universality class¹⁶.

In the presence of anticorrelated disorder, the ferromagnetic and stripe phases both survive. According to Landau³¹, phase transitions between two ordered phases that break different symmetries must be of first order. However, the Aizenman-Wehr theorem²¹ forbids firstorder transitions in two-dimensional disordered systems. This implies that the ferromagnetic and stripe phases must be separated by an intermediate phase. This could simply be the paramagnetic phase extending all the way to zero temperature, or there could be a spin glass (SG) phase at low temperatures and g close to 0.5. Unequivocally resolving the phases in this parameter region is beyond the scope of this paper. Interestingly, a similar glass phase was recently found via a Monte Carlo based anal-

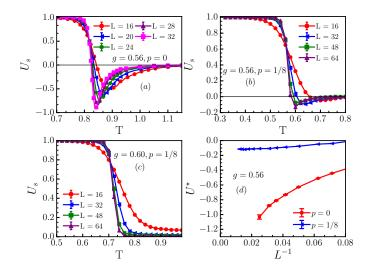


FIG. 5. Stripe Binder cumulant U_S vs. temperature for different system sizes. (a) undiluted system, p = 0, g = 0.56; (b) anticorrelated impurities, p = 1/8, g = 0.56; (c) anticorrelated impurities, p = 1/8, g = 0.60; (d) minimum value U^* as a function of inverse system size.

ysis of a disordered XY magnet defined on a pyrochlore lattice³².

The stripe to paramagnetic transition of the undiluted system is of first-order for $0.5 < q < q^* \approx 0.67$. To determine the character of this transition in the presence of anticorrelated impurities, we analyze the stripe Binder cumulant U_S in Fig. 5. In the undiluted system depicted in Fig. 5(a), U_S shows a pronounced minimum close to the transition which gets deeper with system size (see also Fig. 5(d)). This clearly indicates a first-order transition. In contrast, in the diluted system with p = 1/8 and q =0.6 shown in Fig. 5(c), U_S does not feature any minima, demonstrating that the first-order transition is rounded to a continuous one, in agreement with the Aizenman-Wehr theorem²¹. For the diluted system at q = 0.56, the Binder cumulant shows weak minima, but they do not deepen with system size. This can be attributed to the fact that the clean first-order transition is stronger at smaller g. The disorder-induced rounding will therefore occur at a larger length scale beyond the moderate sizes used in our simulations. This is compatible with the size dependence of U^* shown in Fig. 5(d).

The ferromagnetic to paramagnetic transition survives for both uncorrelated and anticorrelated impurities. The critical behavior across all phase transition lines in the diluted case is compatible with the two-dimensional Ising universality class with logarithmic corrections, as is discussed in Appendix B.

VII. CONCLUSIONS

In summary, we have studied the effects of spinless impurities on the phases of a frustrated Ising magnet. As the impurities do not break the Ising symmetry of the ferromagnetic OP, they act as rather benign random-mass disorder in the ferromagnetic phase. Consequently, this phase survives in the presence of the impurities, albeit with reduced Curie temperature. In contrast, the impurities can locally break the symmetry between horizontal and vertical stripes and thus create effective random fields for the nematic OP. These emerging random fields destroy the stripe phase via domain formation.

The microscopic understanding of the random fields has allowed us to identify a way to tune their strength. The random fields are suppressed with increasing repulsion between the impurities and completely vanish if nearest-neighbor pairs of impurities are forbidden. Therefore, the stripe phase survives for such perfectly anticorrelated impurities. This mechanism offers a novel way of controlling the phase diagram of a many-particle system. Note that the protection of the stripe phase by local (anti-)correlations between the impurities is similar to the protection of a clean quantum critical point by local disorder correlations discussed in Ref. 33.

Disorder effects in the $J_1 - J_2$ model have been previously studied in Refs. 34 and 35 by introducing quenched bond disorder. In these references, the random field mechanism is seemingly absent (rendering stripe phase stable) even though symmetry arguments analog to ours would suggest that it should be present. In Ref. 35, this likely stems from the fact that the generalized mean-field theory does not consider the possibility of random-field physics at all. In the Wang-Landau study in Ref. 34, the reason is less clear, it may have to do with the disorder being too weak and/or the system sizes being too small.

Finally, we comment on the possibility of a nematic phase in the Hamiltonian (1). In principle, the paramagnetic to stripe phase transition could split into two separate transitions: The Z_4 lattice symmetry is broken first, leading to nematic order, while the Ising spin symmetry is broken at a lower temperature. Nematic order has indeed been observed in a J_1 - J_2 model in an external field³⁶. However, our simulations have not provided any indications of a nematic phase in our problem.

VIII. ACKNOWLEDGEMENTS

A.S. is partly supported through the Partner Group program between the Indian Association for the Cultivation of Science (IACS), Kolkata and the Max Planck Institute for the Physics of Complex Systems (MPIPKS), Dresden. T.V. is supported in part by the NSF under Grants No. PHY-1125915 and No. DMR- 1506152. The numerical data were generated at the PG Senapathy computing facility at Indian Institute of Technology, Madras, the computing facility at the Department of Theoretical Physics, IACS and the computing facility at MPIPKS.

APPENDIX A: DETAILS OF MONTE-CARLO PROCEDURE

Even though cluster-flip methods such as the Swendsen-Wang³⁷ and Wolff³⁸ algorithms can be used to study random systems such as the disordered ferromagnetic Ising model³⁹, in the case of the disordered J_1 - J_2 model, the efficiency of cluster algorithms is severely curtailed due to the presence of the frustrated interactions 40 . Thus, we are restricted to the classical single-spin-flip Metropolis algorithm²³ to perform our simulations. We study square lattices of linear size L = 8 to 80. Each Monte Carlo simulation consists of an equilibration period of 10^6 Monte Carlo sweeps (a sweep corresponds to one attempted spin flip per lattice site), followed by a measurement period of another 10^6 sweeps, with measurements taken after each sweep. To improve the equilibration performance, we adopt a cooling procedure. We start the simulations at high temperatures and lower the temperature in small steps, using the final state of the higher temperature simulation as the initial condition for the next lower temperature.

We investigate frustration parameters $g = |J_2|/J_1$ between 0.1 and 1.0. To study the influence of disorder, a total number of $N_{imp} = pL^2$ spinless impurity sites are introduced into the lattice. These impurities are either completely uncorrelated or they are perfectly anticorrelated such that the simultaneous occupation of nearestneighbor sites by impurities is forbidden. We simulate dilutions of p = 1/8 and 1/4. We expect, however, that the qualitative results hold for all values of p that are sufficiently small such that lattice percolation effects do not play a role. All observables are averaged over a large number of impurity configurations. Specifically, we use 1000 configurations for the smaller system sizes, L = 8to 32, and 500 configurations for the larger sizes. Using comparatively short Monte Carlo runs for a large number of disorder configurations improves the overall numerical efficiency (see Ref. 41 and references therein).

APPENDIX B: FINITE-SIZE SCALING ANALYSIS

In this section we describe the methodology adopted to extract the critical temperature T_c and the critical exponents from the Monte Carlo data of the site-diluted J_1-J_2 model. The analysis is based on finite-size scaling^{26,27} of the stripe and ferromagnetic Binder cumulants U_S and U_F as well as the corresponding susceptibilities χ_S and χ_F .

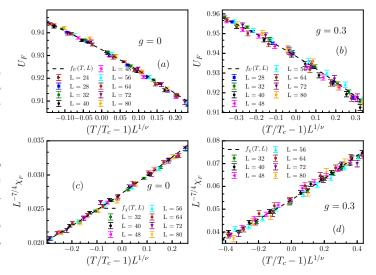


FIG. 6. Scaling collapse of the ferromagnetic binder cumulant U_F [panels (a) and (b)] and the scaled ferromagnetic susceptibility $\chi_F L^{-7/4}$ [panels (c) and (d)] for uncorrelated impurities at p = 1/8 and frustration parameters q = 0 and 0.3.

BI: Ferromagnetic transition

We start by analyzing the ferromagnetic Binder cumulant $U_{\rm F}$ defined as

$$U_{\rm F} = \frac{3}{2} \left(1 - \frac{1}{3} \frac{\left[\langle m^4 \rangle \right]}{\left[\langle m^2 \rangle \right]^2} \right) \ . \tag{5}$$

According to finite-size scaling, the Binder cumulant values for different system sizes L and temperatures T should collapse onto a single master curve when plotted as a function of the scaling variable $x = (T - T_c)L^{1/\nu}$ where ν is the correlation length critical exponent. Moreover, as the Binder cumulant is a dimensionless quantity, its value right at T_c should be size-independent, implying a Taylor expansion

$$U_{\rm F,S}(T,L) = f(x) = a_0 + a_1 x + a_2 x^2 + \dots$$
 (6)

sufficiently close to the critical point. Figures 6(a) and (b) show examples of such scaling plots for uncorrelated impurities at concentration p = 1/8 and frustration parameters g = 0 and 0.3, respectively. The values of T_c and ν are extracted from fits of the U_F data to the expansion (6) truncated after the quadratic term. The quality of the fit can be estimated from the reduced sum of squared errors (per degree of freedom) $\bar{\chi}^2$ defined as

$$\bar{\chi}^2 = \frac{1}{N-M} \sum_{i=1}^{N} \frac{[U_{F,i} - f(x_i)]^2}{\sigma_i^2} .$$
 (7)

Here, N is the number of data points, M is the number of fit-parameters, and σ_i^2 is the (Monte Carlo) variance of the value $U_{F,i}$. The fits are considered of good quality

	anticorrelated			uncorrelated			
g	T_c	ν	$\bar{\chi}^2$	T_c	ν	$\bar{\chi}^2$	
0	1.7574(1)	1.16(1)	1.19	1.8036(1)	1.12(1)	1.36	
0.1	1.4724(1)	1.11(1)	0.71	1.5234(1)	1.13(2)	1.37	
0.2	1.1728(1)	1.14(3)	1.01	1.2294(1)	1.17(2)	1.10	
0.3	0.8450(2)	1.14(4)	0.82	0.9108(2)	1.15(4)	1.45	

TABLE I. Critical temperatures T_c , effective correlation length exponents ν , and reduced error sums $\bar{\chi}^2$ obtained from the scaling analysis of the ferromagnetic Binder cumulant U_F . Results are shown for various values of the frustration parameter g and dilution p = 1/8 for both uncorrelated and anticorrelated impurities. The numbers in parentheses give the error of the last digit.

when $\bar{\chi}^2 \lesssim 1$. Results of this analysis for both uncorrelated and anticorrelated impurities and several values of the frustration parameter g are presented in Table I.

How do our results for the correlation length exponent ν compare to theoretical predictions? The ferromagneticto-paramagnetic transition in the clean, undiluted system belongs to the two-dimensional Ising universality class. Its correlation length exponent takes the value $\nu_{cl} = 1$ implying that random-mass disorder is exactly marginal according to the Harris criterion $d\nu > 2^{42}$. The fate of the phase transition in the two-dimensional disordered Ising model has been controversially discussed in the literature (see, e.g., Ref. 41 and references therein). Recent numerical results⁴¹ demonstrate, however, that the critical behavior of the disordered Ising model is controlled by the *clean* two-dimensional Ising critical point but with universal logarithmic corrections as predicted by perturbative renormalization group calculations. Our system sizes are too small to reliably extract logarithmic corrections. The ν values in Table I must therefore be considered effective rather than asymptotic exponent values. They are comparable to effective ν values found in the above-mentioned high-precision study of the disordered Ising model. We thus conclude that our results are consistent with the critical behavior of the ferromagnetic transition belonging the disordered Ising universality class.

Further evidence is provided by the ferromagnetic susceptibility χ_F . Anticipating two-dimensional Ising critical behavior for which the susceptibility has a scale dimension of 7/4, we analyze the scaling collapse of $L^{-7/4}\chi_F^{43}$. Figures 6(c) and (d) show the scaling plots of the susceptibility data for uncorrelated impurities at concentration p = 1/8 and frustration parameters g = 0 and 0.3, respectively. As in the case of the Binder cumulants, the data collapse is of good quality. Values for T_c and ν can be found by fitting the susceptibility to the expansion

$$L^{-7/4}\chi_{\rm F,S}(T,L) = f(x) = a_0 + a_1 x + a_2 x^2 + \dots$$
 (8)

The resulting values are summarized in Table II. They

	anticorrelated			uncorrelated			
g	T_c	ν	$\bar{\chi}^2$	T_c	ν	$\bar{\chi}^2$	
				1.8031(2)			
				1.5234(3)			
0.2	1.1720(2)	1.12(3)	0.96	1.2287(2)	1.22(4)	0.72	
0.3	0.8440(4)	1.04(6)	0.77	0.9102(3)	1.18(4)	1.21	

TABLE II. Critical temperatures T_c , effective correlation length exponents ν , and reduced error sums $\bar{\chi}^2$ obtained from the scaling analysis of the ferromagnetic susceptibility χ_F . Results are shown for various values of the frustration parameter g and dilution p = 1/8 for both uncorrelated and anticorrelated impurities.

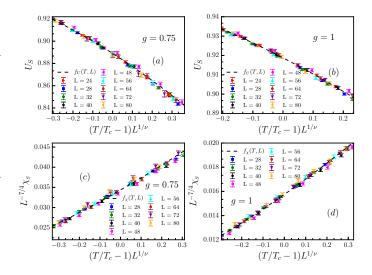


FIG. 7. Scaling plots of the stripe cumulant U_S [panels (a) and (b)] and the stripe susceptibility χ_S [panels (c) and (d)] for anticorrelated impurities of concentration of p = 1/8 and frustration parameters g = 0.75 and g = 1.

agree well with those from the analysis of the Binder cumulant. (For the effective exponent ν , the deviations are within one standard deviation; for T_c they are within two standard deviations.)

BII: Stripe transition

The stripe-ordered to paramagnetic transition can be analyzed along the same lines as the ferromagnetic transition above. Because uncorrelated impurities completely destroy the stripe phase, we only consider perfectly anticorrelated impurities. Figure 7 presents example scaling plots of the stripe Binder cumulant U_S and the stripe susceptibility χ_S for impurity concentration p = 1/8 and frustration parameters g = 0.75 and g = 1. The values of T_c and the correlation length exponent ν can again be determined from fits to Eqs. (6) and (8). The results are summarized in Table III. In the undiluted, clean system, the stripe to paramagnetic transition is either of first-

	Binder cumulant U_S			susceptibility χ_S		
g	T_c	ν	$\bar{\chi}^2$	T_c	ν	$\bar{\chi}^2$
0.60	0.70766(9)	0.93(2)	0.92			
0.70	0.9827(1)	0.99(3)	1.10	0.9838(1)	1.04(2)	1.57
0.75	1.1020(1)	1.00(2)	1.09	1.1029(1)	1.04(2)	1.34
1	1.6361(1)	1.05(2)	1.09	1.6362(1)	1.07(1)	1.01

TABLE III. Critical temperatures T_c , effective correlation length exponents ν , and reduced error sums $\bar{\chi}^2$ obtained from the scaling analysis of the stripe Binder cumulant U_S and the stripe susceptibility χ_S . Results are shown for various values of the frustration parameter g and dilution p = 1/8 for perfectly anticorrelated impurities.

order (for $g < g^* \approx 0.67$) or belongs to the Ashkin-Teller universality class (for $g > g^*$)^{12–15}. We have shown in the main text that the first-order transition is rounded to a continuous one in the presence of anticorrelated impurities, as is expected from the Aizenman-Wehr theorem²¹. Our results in Table III show that the critical exponent ν of the diluted system is close to the clean Ising value of unity for all studied values of g. In particular, ν does not vary systematically with g as would be expected for the clean Ashkin-Teller universality class. The effects of disorder on the Ashkin-Teller universality class were studied by Murthy⁴⁴ and Cardy⁴⁵ via a renormalization group analysis that predicted clean Ising critical behavior with universal logarithmic corrections just as in the disordered Ising model. This was recently confirmed by large-scale simulations⁴¹. As in the case of the ferromagnetic transition above, the system sizes in our present work are too small to extract logarithmic corrections. However, the effective ν values in Table III are close to the clean two-dimensional Ising value of unity. We conclude that our results are consistent with the critical behavior of the stripe transition belonging to the disordered Ising universality class.

APPENDIX C: DOMAINS

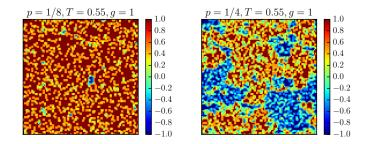


FIG. 8. Local nematic order parameter η_i for each 2 × 2 plaquette of a single system of 100 × 100 sites for T = 0.55, g = 1, and uncorrelated impurities of concentration p = 1/8 (left panel) and p = 1/4 (right panel).

As discussed in the main text, spinless impurities in the J₁-J₂ Hamiltonian create random fields for the nematic order parameter $\eta = \psi_x^2 - \psi_y^2$ which measures the local preference for vertical vs. horizontal stripes. These random fields destroy the long-range stripe order via domain formation. In order to image these domains, we define a local version of the nematic order parameter via $\eta_i = (\bar{\psi}_{i,x}^2 - \bar{\psi}_{i,y}^2)$ where $\bar{\psi}_{i,x}$ and $\bar{\psi}_{i,y}$ are formed by averaging $\psi_{i,x} = \rho_i S_i (-1)^{x_i}$, and $\psi_{i,y} = \rho_i S_i (-1)^{y_i}$ over 2×2 plaquette number *i*.

Figure 8 illustrates the emergence of the domains in a system of linear size L = 100 at g = 1 and T = 0.55 as we increase the concentration p of impurities. For impurity concentration p = 1/8, the local order parameter fluctuates only slightly, i.e., the entire system belongs to a single domain. For the more disordered sample, p = 1/4, the characteristic domain size has fallen below the system size. The figure now shows random-field induced domain walls percolating throughout the sample, thus leading to the destruction of long-range stripe order.

- ¹ N. Goldenfeld, Lectures on Phase transitions and the Renormalization Group (Addison-Wesley, Reading, MA, 1992).
- ² E. Fradkin, S. A. Kivelson, M. J. Lawler, J. P. Eisenstein, and A. P. Mackenzie, Annu. Rev. Condens. Matter Phys. 1,153 (2010).
- ³ R. M. Fernandes, A. V. Chubukov and J. Schmalian, Nat. Phys. **10**, 97 (2014).
- ⁴ E. Fradkin, S. A. Kivelson, and J. M. Tranquada, Rev. Mod. Phys. 87, 457 (2015).
- ⁵ M. Mambrini, A. Läuchli, D. Poilblanc, and F. Mila, Phys. Rev. B **74**, 144422 (2006).
- ⁶ A. W. Sandvik, Phys. Rev. Lett. **98**, 227202 (2007).
- ⁷ A. Sen and A. W. Sandvik, Phys. Rev. B 82, 174428 (2010).
- ⁸ K. Ramola, K. Damle, and D. Dhar, Phys. Rev. Lett. **114**, 190601 (2015).

- ⁹ T.Vojta, J. Phys. A 39, R143 (2006).
- ¹⁰ T. Vojta, AIP Conference Proceedings **1550**, 188 (2013).
- ¹¹ T. Vojta, Ann. Rev. Condens. Matter Phys., in press, arXiv:1806.05611
- ¹² A. Kalz, A. Honecker, and M. Moliner, Phys. Rev. B 84, 174407 (2011).
- ¹³ A. Kalz and A. Honecker, Phys. Rev. B 86, 134410 (2012).
- ¹⁴ S. Jin, A. Sen, A.W. Sandvik, Phys. Rev. Lett. **108**, 045702 (2012).
- ¹⁵ S. Jin, A. Sen, W. Guo, A.W. Sandvik, Phys. Rev. B 87, 144406 (2013).
- ¹⁶ J. Ashkin and E. Teller, Phys. Rev. **64**, 178 (1943); C. Fan and F. Y. Wu, Phys. Rev. B **2**, 723 (1970); L. P. Kadanoff and F. J. Wegner, Phys. Rev. B **4**, 3989 (1971).
- ¹⁷ R. Baxter, *Exactly Solved Models in Statistical Mechanics*, (Academic Press, New York, 1982).
- ¹⁸ The Ashkin-Teller model consists of two identical Ising

models coupled locally via their energy densities. Its transition from the low-temperature ordered phase to the hightemperature paramagnetic phase is continuous but with non-universal continuously varying exponents^{16,17}. This is precisely the scenario found in the clean frustrated Ising model for $g > g^*$.

- ¹⁹ Y. Imry and S.K. Ma, Phys. Rev. Lett. **35**, 1399 (1975).
- ²⁰ J. F. Fernandez EPL **5**, 129 (1988).
- ²¹ M. Aizenman and J. Wehr, Phys. Rev. Lett. **62**, 2503 (1989).
- ²² K. Hui and A. N. Berker, Phys. Rev. Lett. **62**, 2507 (1989);
 A. N. Berker, Physica A **194**, 72 (1993).
- ²³ N. Metropolis, A. Rosenbluth, M. Rosenbluth and A. Teller, J. Chem. Phys. **21**, 1087 (1953).
- ²⁴ K. Binder, Phys. Rev. Lett. **47**, 693 (1981).
- ²⁵ K. Vollmayr, J. D. Reger, M. Scheucher, and K. Binder, Z. Phys. B **91**, 113 (1993).
- ²⁶ M. N. Barber, in *Phase Transitions and Critical Phenomena*, edited by C. Domb and J. L. Lebowitz (Academic, New York, 1983), Vol. 8. pp. 145.
- ²⁷ J. Cardy (Ed), *Finite-size scaling* (North Holland, Amsterdam, 1988).
- ²⁸ We denote the reduced sum of squared errors of the fit (per degree of freedom) by $\bar{\chi}^2$ to distinguish it from the susceptibility χ .
- ²⁹ T. Nattermann, in *Spin Glasses and Random Fields*, edited by A.P. Young (World Scientific, Singapore, 1997).
- ³⁰ Strictly, this arguments holds at T = 0 only. At finite temperatures, random fields may be generated via entropic effects⁴⁶. However, at low temperatures they are expected to be extremely weak and likely unobservable in experi-

ments and simulations.

- ³¹ L. D. Landau, Zh. Eksp. Teor. Fiz. 7, 19 (1937). [Phys. Z. Sowjetunion 11, 26 (1937)]; Zh. Eksp. Teor. Fiz. 7, 627 (1937). [Phys. Z. Sowjetunion 11, 545 (1937)].
- ³² Eric C. Andrade, José A. Hoyos, Stephan Rachel, Matthias Vojta, Phys. Rev. Lett. **120**, 097204 (2018).
- ³³ J. A. Hoyos, N. Laflorencie, A. P. Vieira, T. Vojta, Europhys. Lett. **93**, 30004 (2011).
- ³⁴ N. G. Fytas, A. Malakis, I. Georgiou, J. Stat. Mech. **2008**, L07001 (2008).
- ³⁵ O. R. Salmon, J. R. de Sousa, and F. D. Nobre, Phys. Lett. A **373**, 2525, (2009).
- ³⁶ Alejandra I. Guerrero, Daniel A. Stariolo, and Noé G. Almarza, Phys. Rev. E, **91**, 052123 (2015).
- ³⁷ R. H. Swendsen and J.-S. Wang, Phys. Rev. Lett. 58, 86 (1987).
- ³⁸ U. Wolff, Phys. Rev. Lett. **62**, 361 (1989).
- ³⁹ J. S. Wang, W. Selke, Vl S. Dotsenko, and V. B. Andreichenko, EPL, **11**, 301 (1990).
- ⁴⁰ A. Kalz, A. Honecker, S. Fuchs, and T. Pruschke, Eur. Phys. J. B **65**, 533, (2008).
- ⁴¹ Qiong Zhu, Xin Wan, Rajesh Narayanan, Jose A. Hoyos, Thomas Vojta, Phys. Rev. B **91**, 224201 (2015).
- ⁴² A. B. Harris, J. Phys. C **7**, 1671 (1974).
- ⁴³ As for the Binder cumulant, logarithmic corrections to the clean Ising behavior are expected. Our system sizes are too small, however, to reliably extract these logarithms.
- ⁴⁴ G. N. Murthy, Phys. Rev. B **36**, 7166 (1987).
- ⁴⁵ J. Cardy, J. Phys. A **29**, 1897 (1996); Physica A **263**, 215 (1999).
- ⁴⁶ M. Schwartz, J. Villain, Y. Shapir and T. Nattermann, Phys. Rev B 48, 3095 (1993).