Published for SISSA by 2 Springer

RECEIVED: May 27, 2021 REVISED: July 29, 2021 ACCEPTED: September 7, 2021 PUBLISHED: October 4, 2021

# Search for lepton-flavor-violating tau-lepton decays to $\ell\gamma$ at Belle



## The BELLE collaboration

K. Uno,<sup>57</sup> K. Hayasaka,<sup>57</sup> K. Inami,<sup>50</sup> I. Adachi,<sup>20,16</sup> H. Aihara,<sup>79</sup> D.M. Asner,<sup>3</sup> H. Atmacan,<sup>7</sup> T. Aushev,<sup>22</sup> R. Ayad,<sup>73</sup> V. Babu,<sup>8</sup> J. Bennett,<sup>48</sup> F. Bernlochner,<sup>2</sup> M. Bessner,<sup>19</sup> V. Bhardwaj,<sup>25</sup> J. Biswal,<sup>33</sup> A. Bobrov,<sup>4,58</sup> G. Bonvicini,<sup>83</sup> A. Bozek,<sup>56</sup> M. Bračko,<sup>45,33</sup> M. Campajola,<sup>31,52</sup> D. Červenkov,<sup>5</sup> M.-C. Chang,<sup>11</sup> H.E. Cho,<sup>18</sup> K. Cho,<sup>36</sup> S.-J. Cho,<sup>85</sup> S.-K. Choi,<sup>17</sup> Y. Choi,<sup>71</sup> S. Choudhury,<sup>26</sup> D. Cinabro,<sup>83</sup> S. Cunliffe,<sup>8</sup> N. Dash,<sup>27</sup> F. Di Capua,<sup>31,52</sup> J. Dingfelder,<sup>2</sup> Z. Doležal,<sup>5</sup> T.V. Dong,<sup>12</sup> S. Eidelman,  $^{4,58,41}$  D. Epifanov,  $^{4,58}$  T. Ferber,  $^8$  A. Frey,  $^{15}$  B.G. Fulsom,  $^{60}$  R. Garg,  $^{61}$ V. Gaur,<sup>82</sup> N. Gabyshev,<sup>4,58</sup> A. Garmash,<sup>4,58</sup> A. Giri,<sup>26</sup> P. Goldenzweig,<sup>34</sup> C. Hadjivasiliou,<sup>60</sup> T. Hara,<sup>20,16</sup> O. Hartbrich,<sup>19</sup> H. Hayashii,<sup>53</sup> M. Hernandez Villanueva,<sup>48</sup> W.-S. Hou,<sup>55</sup> C.-L. Hsu,<sup>72</sup> T. lijima,<sup>51,50</sup> G. Inguglia,<sup>30</sup> A. Ishikawa,<sup>20,16</sup> R. Itoh,<sup>20,16</sup> M. Iwasaki,<sup>59</sup> W.W. Jacobs,<sup>28</sup> Y. Jin,<sup>79</sup> K.K. Joo,<sup>6</sup> K.H. Kang,<sup>39</sup> Y. Kato,<sup>50</sup> H. Kichimi,<sup>20</sup> C. Kiesling,<sup>46</sup> C.H. Kim,<sup>18</sup> D.Y. Kim,<sup>70</sup> K.-H. Kim,<sup>85</sup> S.H. Kim,<sup>68</sup> P. Kodyš,<sup>5</sup> T. Konno,<sup>35</sup> A. Korobov,<sup>4,58</sup> S. Korpar,<sup>45,33</sup> E. Kovalenko,<sup>4,58</sup> P. Križan,<sup>42,33</sup> R. Kroeger,<sup>48</sup> P. Krokovny,<sup>4,58</sup> T. Kuhr,<sup>43</sup> M. Kumar,<sup>44</sup> R. Kumar,<sup>64</sup> K. Kumara,<sup>83</sup> A. Kuzmin,<sup>4,58</sup> Y.-J. Kwon,<sup>85</sup> Y.-T. Lai,<sup>20</sup> J.S. Lange,  $^{13}$  S.C. Lee,  $^{39}$  Y.B. Li,  $^{62}$  L. Li Gioi,  $^{46}$  J. Libby,  $^{27}$  K. Lieret,  $^{43}$ D. Liventsev,  $^{83,20}$  C. MacQueen,  $^{47}$  M. Masuda,  $^{78,65}$  K. Matsuoka,  $^{20,16}$ D. Matvienko,<sup>4,58,41</sup> M. Merola,<sup>31,52</sup> F. Metzner,<sup>34</sup> K. Miyabayashi,<sup>53</sup> R. Mizuk,<sup>41,22</sup> G.B. Mohanty,<sup>74</sup> M. Nakao,<sup>20,16</sup> H. Nakazawa,<sup>55</sup> A. Natochii,<sup>19</sup> L. Nayak,<sup>26</sup> M. Niiyama,<sup>38</sup> N.K. Nisar,<sup>3</sup> S. Nishida,<sup>20,16</sup> K. Nishimura,<sup>19</sup> K. Ogawa,<sup>57</sup> S. Ogawa,<sup>76</sup> P. Oskin,<sup>41</sup> P. Pakhlov,<sup>41,49</sup> G. Pakhlova,<sup>22,41</sup> S. Pardi,<sup>31</sup> H. Park,<sup>39</sup> S.-H. Park,<sup>20</sup> S. Paul,<sup>75,46</sup> R. Pestotnik,<sup>33</sup> L.E. Piilonen,<sup>82</sup> T. Podobnik,<sup>42,33</sup> E. Prencipe,<sup>23</sup> M.T. Prim,<sup>2</sup> M. Röhrken,<sup>8</sup> A. Rostomyan,<sup>8</sup> N. Rout,<sup>27</sup> G. Russo,<sup>52</sup> D. Sahoo,<sup>74</sup> Y. Sakai,<sup>20,16</sup> S. Sandilya,<sup>26</sup> A. Sangal,<sup>7</sup> L. Santelj,<sup>42,33</sup> T. Sanuki,<sup>77</sup> V. Savinov,<sup>63</sup> G. Schnell,<sup>1,24</sup> C. Schwanda,<sup>30</sup> Y. Seino,<sup>57</sup> K. Senyo,<sup>84</sup> M.E. Sevior,<sup>47</sup> C. Sharma,<sup>44</sup>





- C.P. Shen,<sup>12</sup> J.-G. Shiu,<sup>55</sup> B. Shwartz,<sup>4,58</sup> F. Simon,<sup>46</sup> A. Sokolov,<sup>29</sup> E. Solovieva,<sup>41</sup>
- M. Starič,<sup>33</sup> Z.S. Stottler,<sup>82</sup> M. Sumihama,<sup>14</sup> T. Sumiyoshi,<sup>81</sup> W. Sutcliffe,<sup>2</sup>
- M. Takizawa,<sup>69,21,66</sup> K. Tanida,<sup>32</sup> Y. Tao,<sup>10</sup> F. Tenchini,<sup>8</sup> K. Trabelsi,<sup>40</sup> M. Uchida,<sup>80</sup>
- S. Uehara,<sup>20,16</sup> T. Uglov,<sup>41,22</sup> Y. Unno,<sup>18</sup> S. Uno,<sup>20,16</sup> P. Urquijo,<sup>47</sup> Y. Ushiroda,<sup>20,16</sup>
- Y. Usov,<sup>4,58</sup> S.E. Vahsen,<sup>19</sup> R. Van Tonder,<sup>2</sup> G. Varner,<sup>19</sup> A. Vinokurova,<sup>4,58</sup>
- A. Vossen,<sup>9</sup> E. Waheed,<sup>20</sup> C.H. Wang,<sup>54</sup> E. Wang,<sup>63</sup> M.-Z. Wang,<sup>55</sup> X.L. Wang,<sup>12</sup>
- O. Werbycka,<sup>56</sup> E. Won,<sup>37</sup> B.D. Yabsley,<sup>72</sup> W. Yan,<sup>67</sup> H. Ye,<sup>8</sup> J.H. Yin,<sup>37</sup> Y. Yusa,<sup>57</sup>

# Z.P. Zhang,<sup>67</sup> V. Zhilich<sup>4,58</sup> and V. Zhukova<sup>41</sup>

- <sup>1</sup>Department of Physics, University of the Basque Country UPV/EHU, 48080 Bilbao, Spain
- <sup>2</sup>University of Bonn, 53115 Bonn, Germany
- <sup>3</sup>Brookhaven National Laboratory, Upton, New York 11973, U.S.A.
- <sup>4</sup>Budker Institute of Nuclear Physics SB RAS, Novosibirsk 630090, Russian Federation
- <sup>5</sup>Faculty of Mathematics and Physics, Charles University, 121 16 Prague, The Czech Republic
- <sup>6</sup>Chonnam National University, Gwangju 61186, South Korea
- <sup>7</sup>University of Cincinnati, Cincinnati, OH 45221, U.S.A.
- <sup>8</sup>Deutsches Elektronen-Synchrotron, 22607 Hamburg, Germany
- <sup>9</sup>Duke University, Durham, NC 27708, U.S.A.
- <sup>10</sup> University of Florida, Gainesville, FL 32611, U.S.A.
- <sup>11</sup>Department of Physics, Fu Jen Catholic University, Taipei 24205, Taiwan
- <sup>12</sup>Key Laboratory of Nuclear Physics and Ion-beam Application (MOE)
- and Institute of Modern Physics, Fudan University, Shanghai 200443, P.R. China
- <sup>13</sup> Justus-Liebig-Universität Gießen, 35392 Gießen, Germany
- <sup>14</sup>Gifu University, Gifu 501-1193, Japan
- <sup>15</sup>II. Physikalisches Institut, Georg-August-Universität Göttingen, 37073 Göttingen, Germany
- <sup>16</sup>SOKENDAI (The Graduate University for Advanced Studies), Hayama 240-0193, Japan
- <sup>17</sup>Gyeongsang National University, Jinju 52828, South Korea
- <sup>18</sup>Department of Physics and Institute of Natural Sciences, Hanyang University, Seoul 04763, South Korea
- <sup>19</sup>University of Hawaii, Honolulu, HI 96822, U.S.A.
- <sup>20</sup>High Energy Accelerator Research Organization (KEK), Tsukuba 305-0801, Japan
- <sup>21</sup> J-PARC Branch, KEK Theory Center, High Energy Accelerator Research Organization (KEK), Tsukuba 305-0801, Japan
- <sup>22</sup>National Research University Higher School of Economics, Moscow 101000, Russian Federation
- <sup>23</sup>Forschungszentrum Jülich, 52425 Jülich, Germany
- <sup>24</sup>IKERBASQUE, Basque Foundation for Science, 48013 Bilbao, Spain
- <sup>25</sup>Indian Institute of Science Education and Research Mohali, SAS Nagar, 140306, India
- <sup>26</sup>Indian Institute of Technology Hyderabad, Telangana 502285, India
- <sup>27</sup>Indian Institute of Technology Madras, Chennai 600036, India
- <sup>28</sup>Indiana University, Bloomington, IN 47408, U.S.A.
- <sup>29</sup>Institute for High Energy Physics, Protvino 142281, Russian Federation
- <sup>30</sup>Institute of High Energy Physics, Vienna 1050, Austria
- <sup>31</sup>INFN Sezione di Napoli, 80126 Napoli, Italy
- <sup>32</sup>Advanced Science Research Center, Japan Atomic Energy Agency, Naka 319-1195, Japan
- <sup>33</sup>J. Stefan Institute, 1000 Ljubljana, Slovenia

<sup>34</sup>Institut für Experimentelle Teilchenphysik, Karlsruher Institut für Technologie, 76131 Karlsruhe, Germany <sup>35</sup>Kitasato University, Sagamihara 252-0373, Japan <sup>36</sup>Korea Institute of Science and Technology Information, Daejeon 34141, South Korea <sup>37</sup>Korea University, Seoul 02841, South Korea <sup>38</sup>Kyoto Sangyo University, Kyoto 603-8555, Japan <sup>39</sup>Kyungpook National University, Daegu 41566, South Korea <sup>40</sup> Université Paris-Saclay. CNRS/IN2P3. IJCLab. 91405 Orsay. France <sup>41</sup>P.N. Lebedev Physical Institute of the Russian Academy of Sciences, Moscow 119991, Russian Federation <sup>42</sup>Faculty of Mathematics and Physics, University of Ljubljana, 1000 Ljubljana, Slovenia <sup>43</sup>Ludwig Maximilians University, 80539 Munich, Germany <sup>44</sup>Malaviya National Institute of Technology Jaipur, Jaipur 302017, India <sup>45</sup> Faculty of Chemistry and Chemical Engineering, University of Maribor, 2000 Maribor, Slovenia <sup>46</sup> Max-Planck-Institut für Physik, 80805 München, Germany <sup>47</sup>School of Physics, University of Melbourne, Victoria 3010, Australia <sup>48</sup> University of Mississippi, University, MS 38677, U.S.A. <sup>49</sup>Moscow Physical Engineering Institute, Moscow 115409, Russian Federation <sup>50</sup> Graduate School of Science, Nagoya University, Nagoya 464-8602, Japan <sup>51</sup>Kobayashi-Maskawa Institute, Naqoya University, Naqoya 464-8602, Japan <sup>52</sup> Università di Napoli Federico II, 80126 Napoli, Italy <sup>53</sup>Nara Women's University, Nara 630-8506, Japan <sup>54</sup>National United University, Miao Li 36003, Taiwan <sup>55</sup>Department of Physics, National Taiwan University, Taipei 10617, Taiwan <sup>56</sup>H. Niewodniczanski Institute of Nuclear Physics, Krakow 31-342, Poland <sup>57</sup>Niigata University, Niigata 950-2181, Japan <sup>58</sup>Novosibirsk State University, Novosibirsk 630090, Russian Federation <sup>59</sup>Osaka City University, Osaka 558-8585, Japan <sup>60</sup>Pacific Northwest National Laboratory, Richland, WA 99352, U.S.A. <sup>61</sup>Panjab University, Chandigarh 160014, India <sup>62</sup>Peking University, Beijing 100871, P.R. China <sup>63</sup> University of Pittsburgh, Pittsburgh, PA 15260, U.S.A. <sup>64</sup>Punjab Agricultural University, Ludhiana 141004, India <sup>65</sup>Research Center for Nuclear Physics, Osaka University, Osaka 567-0047, Japan <sup>66</sup>Meson Science Laboratory, Cluster for Pioneering Research, RIKEN, Saitama 351-0198, Japan <sup>67</sup>Department of Modern Physics and State Key Laboratory of Particle Detection and Electronics, University of Science and Technology of China, Hefei 230026, P.R. China <sup>68</sup>Seoul National University, Seoul 08826, South Korea <sup>69</sup>Showa Pharmaceutical University, Tokyo 194-8543, Japan <sup>70</sup>Soongsil University, Seoul 06978, South Korea <sup>71</sup>Sungkyunkwan University, Suwon 16419, South Korea <sup>72</sup>School of Physics, University of Sydney, New South Wales 2006, Australia <sup>73</sup>Department of Physics, Faculty of Science, University of Tabuk, Tabuk 71451, Saudi Arabia

<sup>74</sup> Tata Institute of Fundamental Research, Mumbai 400005, India

<sup>75</sup>Department of Physics, Technische Universität München, 85748 Garching, Germany

- <sup>76</sup> Toho University, Funabashi 274-8510, Japan
- <sup>77</sup>Department of Physics, Tohoku University, Sendai 980-8578, Japan

<sup>78</sup>Earthquake Research Institute, University of Tokyo, Tokyo 113-0032, Japan

<sup>79</sup>Department of Physics, University of Tokyo, Tokyo 113-0033, Japan

- <sup>80</sup> Tokyo Institute of Technology, Tokyo 152-8550, Japan
- <sup>81</sup> Tokyo Metropolitan University, Tokyo 192-0397, Japan

<sup>82</sup> Virginia Polytechnic Institute and State University, Blacksburg, VA 24061, U.S.A.

<sup>83</sup> Wayne State University, Detroit, MI 48202, U.S.A.

<sup>84</sup> Yamagata University, Yamagata 990-8560, Japan

<sup>85</sup> Yonsei University, Seoul 03722, South Korea

*E-mail:* uno@hep.sc.niigata-u.ac.jp

ABSTRACT: Charged lepton flavor violation is forbidden in the Standard Model but possible in several new physics scenarios. In many of these models, the radiative decays  $\tau^{\pm} \rightarrow \ell^{\pm} \gamma \ (\ell = e, \mu)$  are predicted to have a sizeable probability, making them particularly interesting channels to search at various experiments. An updated search via  $\tau^{\pm} \rightarrow \ell^{\pm} \gamma$  using full data of the Belle experiment, corresponding to an integrated luminosity of 988 fb<sup>-1</sup>, is reported for charged lepton flavor violation. No significant excess over background predictions from the Standard Model is observed, and the upper limits on the branching fractions,  $\mathcal{B}(\tau^{\pm} \rightarrow \mu^{\pm} \gamma) \leq 4.2 \times 10^{-8}$  and  $\mathcal{B}(\tau^{\pm} \rightarrow e^{\pm} \gamma) \leq 5.6 \times 10^{-8}$ , are set at 90% confidence level.

Keywords:  $e^+ - e^-$  Experiments

ARXIV EPRINT: 2103.12994

### Contents

1	Introduction	1
<b>2</b>	Event selection	2
3	Signal and background estimation	7
4	Result	9
<b>5</b>	Summary	10

#### 1 Introduction

Charged lepton flavor violation (CLFV) is forbidden in the Standard Model but occurs with a yet unobservably small probability,  $\mathcal{O}(10^{-40})$ , via neutrino oscillations [1]. However, it is enhanced in theories beyond the Standard Model (BSM) such as Minimal Supersymmetric Standard Model, grand unified theories and seesaw mechanisms [2–4]. Several BSM models predict CLFV processes occurring at an observable level in experiments. An observation of CLFV would be a clear signature of BSM, making the search for this phenomenon one of the high-priority physics tasks.

In several models [2–4], the radiative decays  $\tau^{\pm} \to \ell^{\pm} \gamma$  ( $\ell = e, \mu$ ) have a sizeable probability, making them highly motivated channels. In the past, searches for  $\tau^{\pm} \to \ell^{\pm} \gamma$ were performed by the Belle and BaBar experiments [5, 6]. Belle used 535 fb<sup>-1</sup> data corresponding to 477 × 10<sup>6</sup> tau pairs ( $N_{\tau\tau}$ ) delivered by the KEKB asymmetric-energy  $e^+e^-$  collider<sup>1</sup> and set upper limits on the branching fractions at the 90% confidence level:  $\mathcal{B}(\tau^{\pm} \to \mu^{\pm} \gamma) < 4.5 \times 10^{-8}$  and  $\mathcal{B}(\tau^{\pm} \to e^{\pm} \gamma) < 1.2 \times 10^{-7}$  [5]. Similarly, BaBar set upper limits by using 516 fb<sup>-1</sup> data equivalent to  $N_{\tau\tau} = 480 \times 10^{6}$  delivered by the PEP-II asymmetric-energy  $e^+e^-$  collider [9]:  $\mathcal{B}(\tau^{\pm} \to \mu^{\pm} \gamma) < 4.4 \times 10^{-8}$  and  $\mathcal{B}(\tau^{\pm} \to e^{\pm} \gamma) < 3.3 \times 10^{-8}$  [6].

In this paper, an update search for  $\tau^{\pm} \to \ell^{\pm} \gamma$  decays at the Belle experiment is reported. Since the tau pairs are produced via the  $e^+e^- \to \tau^+\tau^-$  process, we use all  $\Upsilon(nS)$  resonance data corresponding to a luminosity of 5.7 fb<sup>-1</sup> at  $\Upsilon(1S)$ , 24.9 fb<sup>-1</sup> at  $\Upsilon(2S)$ , 2.9 fb<sup>-1</sup> at  $\Upsilon(3S)$ , 711 fb<sup>-1</sup> at  $\Upsilon(4S)$ , and 121.4 fb<sup>-1</sup> at the  $\Upsilon(5S)$  resonance [10]. In addition, a data sample recorded 60 MeV below the  $\Upsilon(4S)$  resonance is used [10]. The total integrated luminosity is 988 fb<sup>-1</sup>, which corresponds to  $N_{\tau\tau} = 912 \times 10^6$  [10]. This sample represents the largest number of tau-pair events recorded by a single  $e^+e^-$  experiment.

The Belle detector was a large-solid-angle magnetic spectrometer consisting of a silicon vertex detector (SVD), a 50-layer central drift chamber (CDC), an array of aerogel

<sup>&</sup>lt;sup>1</sup>See ref. [7] and other papers included in this Volume. See also ref. [8] and references therein.

threshold Cherenkov counters (ACC), a barrel-like arrangement of time-of-flight scintillation counters (TOF), and an electromagnetic calorimeter (ECL) comprising CsI(Tl) crystals. All these components are located inside a superconducting solenoid coil that provides a 1.5 T magnetic field. An iron flux-return located outside of the coil is instrumented with resistive plate chambers to detect  $K_L^0$  mesons and muons (KLM). The detector is described in detail elsewhere [11].

This analysis uses Monte Carlo (MC) simulated samples to optimize event selection as well as to estimate signal and background contributions. Signal MC samples and generic  $\tau^+\tau^-$  processes are generated by KKMC and TAUOLA [12]. Other background processes, namely,  $e^+e^-\gamma$  ( $e^+e^- \rightarrow e^+e^-\gamma$ ),  $\mu^+\mu^-\gamma$  ( $e^+e^- \rightarrow \mu^+\mu^-\gamma$ ), twophoton ( $e^+e^- \rightarrow e^+e^-\ell^+\ell^-$ ), and  $q\bar{q}$  ( $e^+e^- \rightarrow q\bar{q}$ , q = u, d, s, c, b) events are generated by BHLUMI [13], KKMC [12], AAFH [14], and EvtGen [15], respectively. Signal MC samples are  $\tau^+\tau^-$  pair events with one of the taus decaying to the  $\ell^{\pm}\gamma$  final state and the other generically. The detector simulation is done using GEANT3-based program [16].

#### 2 Event selection

Photon candidates are selected from ECL clusters that are consistent with an electromagnetic shower but not associated with any charged tracks. This analysis uses a photon with energy from 100 MeV to 6 GeV, and is thus sensitive to the photon energy resolution over a broad energy range. We have revised the photon-energy calibration method using the  $e^+e^- \rightarrow \mu^+\mu^-\gamma$  events for the first time at Belle. The photon energy resolution is evaluated by subtracting the recoil energy of the  $\mu^+\mu^-$  system from the photon energy measured in the ECL for data and MC simulation. Figure 1 shows the energy resolution obtained as a function of the reconstructed photon energy in the  $e^+e^- \rightarrow \mu^+\mu^-\gamma$  events. The calibrated resolution in simulation agrees with that in data as well as is compatible with the test-beam result [17]. This is a major improvement with respect to the previous analysis [5].

Muon candidates are identified using a likelihood ratio,  $\mathcal{L}_{\mu}$ , which is based on the difference between the range of the track calculated from the particle momentum and that measured in the KLM. This ratio includes the value of  $\chi^2$  formed from the KLM hit locations with respect to the extrapolated track. The muon identification efficiency for the selection applied  $\mathcal{L}_{\mu} > 0.95$  is 90%, with a pion misidentification probability of 0.8% [18]. Identification of electrons uses an analogous likelihood ratio,  $\mathcal{L}_e$ , based on specific ionization from the CDC, the ratio of the energy deposited in the ECL to the momentum measured by the CDC and SVD combined, the shower shape in the ECL, hit information from the ACC, and matching between the position of the charged track and the ECL cluster. The electron identification efficiency for the selection applied  $\mathcal{L}_e > 0.9$  is 95%, with a pion misidentification probability of 0.07% [19].

We follow a blind analysis approach in this search, where the data in the interesting kinematic region remain hidden until the selection criteria and background estimation strategy are finalized. All selection criteria are optimized in order to maximize the search sensitivity,  $\epsilon/\sqrt{N_{\rm bkg}}$ , where  $\epsilon$  is the overall signal efficiency and  $N_{\rm bkg}$  is the number of

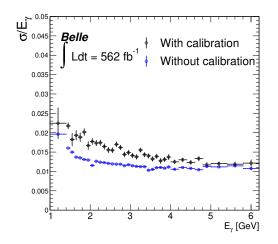


Figure 1. Energy resolution as a function of the reconstructed photon energy in the  $e^+e^- \rightarrow \mu^+\mu^-\gamma$  events. Black (Blue) points are the photon energy resolution with (without) the calibration applied. Error bars are the statistical uncertainties.

background events. Since we use all  $\Upsilon(nS)$  resonance data with different center-of-mass energy  $\sqrt{s}$ , some of the selection variables are scaled by  $\sqrt{s}$ .

The following preselection criteria are applied in this search. Exactly two oppositely charged track are required to make the event's net charge zero to suppress  $q\bar{q}$  events. Candidate events are retained if both tracks have  $p^{\text{CM}} \leq 0.43\sqrt{s} \text{ GeV}/c$ ,  $p_{\text{T}} \geq 0.1 \text{ GeV}/c$ and  $-0.866 < \cos \theta_{\text{track}} < 0.956$  in order to reduce  $e^+e^-\gamma$ ,  $\mu^+\mu^-\gamma$ , and two-photon events Here,  $\theta_{\text{track}}$  is the polar angle of the track in the laboratory frame. For the search of  $\tau^{\pm} \rightarrow e^{\pm}\gamma$  decays, the tracks that go through gaps between ECL crystals must be rejected to avoid misidentification of electrons. Thus, the tracks are required to lie within the ECL acceptance,  $\cos \theta_{\text{track}} \in [-0.907, -0.652] \cup [-0.602, 0.829] \cup [0.854, 0.956]$ . Photons are required to have an energy  $E_{\gamma} > 0.1 \text{ GeV}$  within the region,  $-0.625 < \cos \theta_{\gamma} < 0.846$ , where  $\theta_{\gamma}$  is the polar angle of the photon in the laboratory frame.

A  $\tau^+\tau^-$  pair event is divided into two hemispheres in the CM frame using a thrust vector [20, 21]: signal- and tag-side tau. The signal-side tau decays to a muon (electron) and a photon for the  $\tau^{\pm} \rightarrow \mu^{\pm}\gamma$  ( $\tau^{\pm} \rightarrow e^{\pm}\gamma$ ) search. The number of photons in the signal side should be exactly one, which must have  $E_{\gamma} > 0.5$  GeV and  $-0.602 < \cos \theta_{\gamma} < 0.829$  to suppress misreconstructed photons.

The tag-side tau is assumed to undergo one-prong decays such as  $\tau \to e\nu\bar{\nu}$ ,  $\mu\nu\bar{\nu}$ ,  $\pi\nu$ , and  $\rho\nu$ . If the track in the tag side is identified as an electron or a muon, the event is classified as a leptonic channel. Otherwise, the event is classified as a  $\pi$  or  $\rho$  channel. If there are no photons in the tag side, the event is classified as a  $\pi$  channel. Otherwise, it is a  $\rho$  channel. In order to reduce the  $\mu^+\mu^-\gamma$  ( $e^+e^-\gamma$ ) contamination, an extra muon (electron) is vetoed using the criterion,  $\mathcal{L}_{\mu} < 0.1$  ( $\mathcal{L}_e < 0.1$ ) for  $\tau^{\pm} \to \mu^{\pm}\gamma$  ( $\tau^{\pm} \to e^{\pm}\gamma$ ) search.

After preselecting events, the following selection criteria are applied to further suppress background events. The total visible energy in the CM frame,  $E_{\text{total}}^{\text{CM}}/\sqrt{s}$ , is required to be smaller than 0.93 for the leptonic channel, 0.86 for the  $\pi$  channel, and 0.94 for the  $\rho$  channel.

Since the energy of neutrinos is different for these channels, the quantitative criteria are accordingly changed for them. For the  $\rho$  channel, an energy sum of the two charged tracks and the photon in the signal side,  $E_{\text{sum}}^{\text{CM}}/\sqrt{s}$ , is also required to be smaller than 0.86 due to extra  $\pi^0$  in the tag side, while no such requirement is applied for other channels. These requirements further suppress the  $e^+e^-\gamma$  and  $\mu^+\mu^-\gamma$  events. The cosine of the angle between the two tracks,  $\cos\theta_{\text{track(sig,tag)}}$ , and that between the track and the photon in the signal side,  $\cos\theta_{\ell\gamma}$ , are required to be  $\cos\theta_{\text{track(sig,tag)}} < 0.0$ , and  $0.4 < \cos\theta_{\ell\gamma} < 0.8$ , respectively, to reject  $\tau^+\tau^-$  background events that contain  $\pi^0$ 's from tau decays.

The missing momentum is calculated by subtracting the sum of the three-momenta of all charged tracks and photons from the sum of the beam momenta in laboratory frame. Its magnitude  $|\vec{p}_{\text{miss}}|$  is required to be greater than  $0.4 \,\text{GeV}/c$ . The cosine of the polar angle of  $\vec{p}_{\rm miss}$  is required to be  $-0.866 < \cos \theta_{\rm miss} < 0.956$ . A criterion on the cosine of the angle between  $\vec{p}_{\rm miss}$  and the tag-side track,  $0.4 < \cos \theta_{\rm miss, track(tag)} < 0.98 (0.4 < 0.4)$  $\cos \theta_{\rm miss,track(tag)} < 0.99$  for  $\tau^{\pm} \to \mu^{\pm} \gamma \ (\tau^{\pm} \to e^{\pm} \gamma)$  search is also required. These requirements can suppress  $e^+e^-\gamma$  and  $\mu^+\mu^-\gamma$  events. We define the missing-mass-squared on the tag side as  $m_{\nu}^2 = (E_{\ell\gamma}^{\rm CM} - E_{\rm tag}^{\rm CM})^2 - |\vec{p}_{\rm miss}^{\rm CM}|^2$ , where  $E_{\ell\gamma}^{\rm CM}$  ( $E_{\rm tag}^{\rm CM}$ ) is the sum of the energy of the signal (tag) side in the CM frame, to reduce background events. Here, the natural unit c = 1 is used in the formula throughout the paper. Since  $\tau^+ \tau^-$  events are produced back-to-back in the CM frame and there are no neutrinos in the signal side for  $\tau^{\pm} \to \ell^{\pm} \gamma$  events, the energy of tag-side tau in the CM frame is taken as that of the signal-side tau,  $E_{\ell\gamma}^{\rm CM}$  and the missing momentum of tag-side tau is taken as that of the whole event. Figure 2 shows the distribution of  $m_{\nu}^2$ . The signal distribution is distinct from background due to the kinematic difference. Since the distribution depends on the number of neutrinos, a quantitative criterion is accordingly adjusted for each channel; the specific requirements are 0.0  $\text{GeV}^2/c^4 < m_{\nu}^2 < 2.8 \text{ GeV}^2/c^4$  for the leptonic channel,  $-0.1 \text{ GeV}^2/c^4$  $< m_{\nu}^2 < 1.2 \,\mathrm{GeV}^2/c^4$  for the  $\pi$  channel, and  $-0.3 \,\mathrm{GeV}^2/c^4 < m_{\nu}^2 < 1.5 \,\mathrm{GeV}^2/c^4$  for the  $\rho$ channel in order to reduce  $\tau^+\tau^-$  background events.

In order to improve search sensitivity, two more variables are introduced. The first one is an energy asymmetry between the lepton and the photon in the signal side,  $|E_{\ell}^{\rm CM} - E_{\gamma}^{\rm CM}|/(E_{\ell}^{\rm CM} + E_{\gamma}^{\rm CM})$ . The signal events are two-body decays, while the main background arises from three-body decays,  $\tau^{\pm} \rightarrow \ell^{\pm} \nu_{\ell} \nu_{\tau}$ . Thus, the energy asymmetry should be larger in background events. We apply a requirement of  $|E_{\ell}^{\rm CM} - E_{\gamma}^{\rm CM}|/(E_{\ell}^{\rm CM} + E_{\gamma}^{\rm CM}) < 0.65$ . The second variable,  $\xi_{\tau(\text{tag}),\text{track(tag)}}^{\rm CM}$  is defined as follows. The missing mass squared against a charged track in the tag-side tau is written as

$$m_{\text{miss.track(tag)}}^{2} = [p_{\tau(\text{tag})}^{\text{CM}} - p_{\text{track(tag)}}^{\text{CM}}]^{2}$$

$$= m_{\tau(\text{tag})}^{2} + m_{\text{track(tag)}}^{2} - 2[E_{\tau(\text{tag})}^{\text{CM}}E_{\text{track(tag)}}^{\text{CM}} - \vec{p}_{\tau(\text{tag})}^{\text{CM}} \cdot \vec{p}_{\text{track(tag)}}^{\text{CM}}],$$
(2.1)

where  $p_{\tau(\text{tag})}^{\text{CM}} = [E_{\tau(\text{tag})}^{\text{CM}}, \vec{p}_{\tau(\text{tag})}^{\text{CM}}]$  and  $p_{\text{track}(\text{tag})}^{\text{CM}} = [E_{\text{track}(\text{tag})}^{\text{CM}}, \vec{p}_{\text{track}(\text{tag})}^{\text{CM}}]$  are the fourmomenta of tag-side tau and track in the CM frame. For the  $\rho$  channel, photons in the tag side are considered in the calculation of the four-momentum of tag-side track. Substituting  $E_{\tau(\text{tag})}^{\text{CM}} = \sqrt{s}/2, m_{\tau(\text{tag})} = m_{\tau} \sim 1.78 \,\text{GeV}/c^2$  and  $m_{\text{miss.track}(\text{tag})}^2 = m_{\text{miss.}\ell\gamma.\text{track}(\text{tag})}^2$ , where  $m_{\text{miss.}\ell\gamma.\text{track}(\text{tag})}^2$  is a missing mass squared of the event against the lepton and the photon

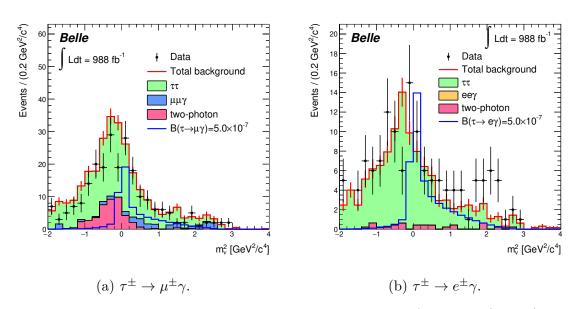


Figure 2. Distribution of missing-mass-squared on the tag side  $(m_{\nu}^2)$  for (a)  $\tau^{\pm} \to \mu^{\pm} \gamma$  and (b)  $\tau^{\pm} \to e^{\pm} \gamma$  channels. Events satisfying all selection criteria except for the  $m_{\nu}^2$  requirement and  $M_{\rm bc} \in [1.73, 1.85] \,\text{GeV}/c^2$  are plotted. The background MC samples are normalized to the cross section times integrated luminosity of 988 fb<sup>-1</sup>. The blue histograms show the signal MC samples with an assumed branching fraction  $\mathcal{B}(\tau^{\pm} \to \ell^{\pm} \gamma) = 5.0 \times 10^{-7}$ .

in signal side and tag-side track,

$$\vec{p}_{\tau(\text{tag})}^{\text{CM}} \cdot \vec{p}_{\text{track(tag)}}^{\text{CM}} = \frac{m_{\text{miss.}\ell\gamma.\text{track(tag)}}^2 - m_{\tau}^2 - m_{\text{track}}^2 + \sqrt{s}E_{\text{track(tag)}}^{\text{CM}}}{2}.$$
 (2.2)

The  $\xi_{\tau(tag),track(tag)}^{CM}$  is defined as

$$\xi_{\tau(\text{tag}),\text{track(tag)}}^{\text{CM}} = \frac{\vec{p}_{\tau(\text{tag})}^{\text{CM}} \cdot \vec{p}_{\text{track(tag)}}^{\text{CM}}}{|\vec{p}_{\tau(\text{tag})}^{\text{CM}}||\vec{p}_{\text{track(tag)}}^{\text{CM}}|}.$$
(2.3)

Here, the momentum of the tag-side tau can be written as  $\vec{p}_{\tau(\text{tag})}^{\text{CM}} = -\vec{p}_{\tau(\text{signal})}^{\text{CM}} = -\vec{p}_{\gamma}^{\text{CM}} - \vec{p}_{\ell}^{\text{CM}}$  for signal events. The  $\xi$  variable corresponds to the cosine of the angle between the tau and the tag-side track,  $\cos \theta_{\tau(\text{tag}),\text{track(tag)}}$  for an ideal signal event. Figure 3 shows the distribution of  $\xi_{\tau(\text{tag}),\text{track(tag)}}^{\text{CM}}$ . The distribution for signal  $\tau^{\pm} \rightarrow \ell^{\pm}\gamma$  events ranges from 0.0 to 1.0 except for detector resolution effect, whereas  $\tau^{+}\tau^{-}$  background events have a broad distribution since eq. (2.2) is no more valid for background events. Therefore, a criterion of  $0.0 < \xi_{\tau(\text{tag}),\text{track(tag)}} < 1.0$  is applied to suppress  $\tau^{+}\tau^{-}$  background events.

The  $\ell\gamma$  pair has an invariant mass of  $m_{\tau}$  and the total energy in the CM frame of  $E_{\ell\gamma}^{\rm CM} = \sqrt{s}/2$ . The signal region is defined by two kinematic variables: the beam-energy-constrained mass,  $M_{\rm bc}$ , and the normalized energy difference,  $\Delta E/\sqrt{s}$ , given as

$$M_{\rm bc} = \sqrt{(E_{\rm beam}^{\rm CM})^2 - |\vec{p}_{\ell\gamma}^{\ \rm CM}|^2},$$
 (2.4)

$$\Delta E/\sqrt{s} = (E_{\ell\gamma}^{\rm CM} - \sqrt{s}/2)/\sqrt{s}, \qquad (2.5)$$

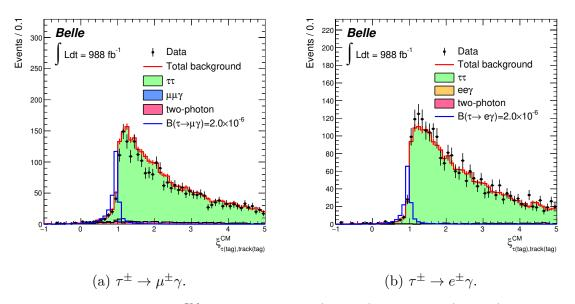


Figure 3. Distribution of  $\xi_{\tau(\text{tag}),\text{track(tag)}}^{\text{CM}}$  for (a)  $\tau^{\pm} \rightarrow \mu^{\pm} \gamma$  and (b)  $\tau^{\pm} \rightarrow e^{\pm} \gamma$  channels. Events satisfying all selection criteria except for the  $\xi_{\tau(\text{tag}),\text{track(tag)}}^{\text{CM}}$  requirement and  $M_{\text{bc}} \in [1.73, 1.85] \text{ GeV}/c^2$  are plotted. The background MC samples are normalized to the cross section times integrated luminosity of 988 fb<sup>-1</sup>. The blue histograms show the signal MC samples with an assumed branching fractions  $\mathcal{B}(\tau^{\pm} \rightarrow \ell^{\pm} \gamma) = 2.0 \times 10^{-6}$ .

where  $E_{\text{beam}}^{\text{CM}} = \sqrt{s}/2$  and  $\vec{p}_{\ell\gamma}^{\text{CM}}$  is the sum of the lepton and photon momenta in the CM frame. Figure 4 shows the two-dimensional distribution of  $\Delta E/\sqrt{s}$  vs.  $M_{\text{bc}}$ . The signal events have  $M_{\text{bc}} \sim m_{\tau}$  and  $\Delta E/\sqrt{s} \sim 0$  and in order to select them, an elliptical region around their expected values is adopted as follows:

$$\frac{(M_{\rm bc} - \mu_{M_{\rm bc}})^2}{(2\sigma_{M_{\rm bc}})^2} + \frac{(\Delta E/\sqrt{s} - \mu_{\Delta E/\sqrt{s}})^2}{(2\sigma_{\Delta E/\sqrt{s}})^2} < 1.0, \qquad (2.6)$$
$$\sigma_{M_{\rm bc}} = 0.5(\sigma_{M_{\rm bc}}^{\rm high} + \sigma_{M_{\rm bc}}^{\rm low}),$$
$$\sigma_{\Delta E/\sqrt{s}} = 0.5(\sigma_{\Delta E/\sqrt{s}}^{\rm high} + \sigma_{\Delta E/\sqrt{s}}^{\rm low}).$$

Here,  $\sigma_{M_{\rm bc}}^{\rm high/low}$  and  $\sigma_{\Delta E/\sqrt{s}}^{\rm high/low}$  are the widths on the higher/lower side of the peak obtained by fitting the signal distribution to an asymmetric Gaussian function [5]. The estimated resolutions are  $\sigma_{M_{\rm bc}}^{\rm high/low} = 11.08 \pm 0.08/7.46 \pm 0.23 \,\mathrm{MeV}/c^2$  and  $\sigma_{\Delta E/\sqrt{s}}^{\rm high/low} = (5.6 \pm 0.4)/(4.2 \pm 0.2) \times 10^{-3}$  for  $\tau^{\pm} \rightarrow \mu^{\pm} \gamma$  events, and  $\sigma_{M_{\rm bc}}^{\rm high/low} = 11.55 \pm 0.27/10.59 \pm 0.19 \,\mathrm{MeV}/c^2$  and  $\sigma_{\Delta E/\sqrt{s}}^{\rm high/low} = (6.1 \pm 0.7)/(4.4 \pm 0.3) \times 10^{-3}$  for  $\tau^{\pm} \rightarrow e^{\pm} \gamma$  events. The mean values of the signal distributions are  $\mu_{M_{\rm bc}} = 1.78 \,\mathrm{MeV}/c^2$  and  $\mu_{\Delta E/\sqrt{s}} = -0.6 \times 10^{-3}$  for  $\tau^{\pm} \rightarrow \mu^{\pm} \gamma$  events, and  $\mu_{M_{\rm bc}} = 1.79 \,\mathrm{MeV}/c^2$  and  $\mu_{\Delta E/\sqrt{s}} = -1.0 \times 10^{-3}$  for  $\tau^{\pm} \rightarrow e^{\pm} \gamma$  events. The overall signal efficiency estimated using the above signal region is 3.7% for  $\tau^{\pm} \rightarrow \mu^{\pm} \gamma$  and 2.9% for  $\tau^{\pm} \rightarrow e^{\pm} \gamma$ .

The most dominant background in the  $\tau^{\pm} \rightarrow \mu^{\pm}\gamma$  ( $\tau^{\pm} \rightarrow e^{\pm}\gamma$ ) search arises from  $\tau^{+}\tau^{-}$  events decaying to  $\tau^{\pm} \rightarrow \mu^{\pm}\nu_{\mu}\nu_{\tau}$  ( $\tau^{\pm} \rightarrow e^{\pm}\nu_{e}\nu_{\tau}$ ) with a photon coming from initial-state radiation or beam background. The  $\mu^{+}\mu^{-}\gamma$  and  $e^{+}e^{-}\gamma$  events are subdominant, with

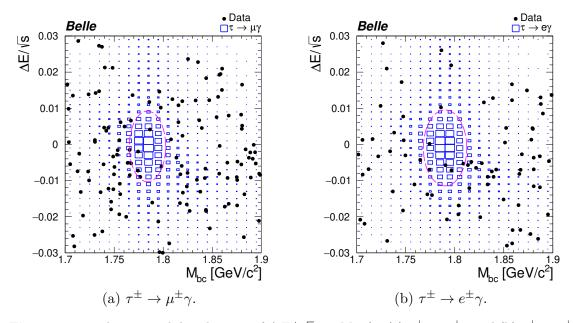


Figure 4. Two-dimensional distributions of  $\Delta E/\sqrt{s}$  vs.  $M_{\rm bc}$  for (a)  $\tau^{\pm} \to \mu^{\pm}\gamma$  and (b)  $\tau^{\pm} \to e^{\pm}\gamma$  events. Black points are data, blue squares are  $\tau^{\pm} \to \ell^{\pm}\gamma$  signal MC events, and magenta ellipses show the signal region used in this analysis ( $\pm 2\sigma$  region).

their contributions falling below 5%. Other backgrounds such as two-photon and  $q\bar{q}$  are negligible in the signal region.

#### 3 Signal and background estimation

To estimate the number of events in the signal region, we perform an unbinned maximumlikelihood fit with probability density functions (PDFs) depending on  $M_{\rm bc}$  and  $\Delta E/\sqrt{s}$ . The likelihood function is defined in terms of the signal PDF (S), background PDF (B), and the number of signal events (s) and background events (b) as

$$\mathcal{L} = \frac{e^{-(s+b)}}{N!} \prod_{i=1}^{N} (sS_i + bB_i),$$
(3.1)

where N is the total number of observed events, i denotes the event index, and s and b are the free parameters. The fit is performed to candidate events in the signal region defined by eq. (2.6). The signal PDF is obtained by smoothening the corresponding MC distribution and the background PDF uses the function described below.

Since the distributions of  $M_{\rm bc}$  and  $\Delta E/\sqrt{s}$  are well modeled for the  $\tau^+\tau^-$  and  $\mu^+\mu^$ background events, the corresponding PDFs are determined using MC simulation. The PDFs of  $e^+e^-\gamma$  events are extracted from the data by applying an electron identification requirement,  $\mathcal{L}_e > 0.1$ , to the track in the tag side. This is the same approach as in the previous publication [5]. Since  $M_{\rm bc}$  and  $\Delta E/\sqrt{s}$  are almost independent of each other, the background PDF is written as

$$B(M_{\rm bc}, \Delta E/\sqrt{s}) = B(M_{\rm bc}) \times B(\Delta E/\sqrt{s}). \tag{3.2}$$

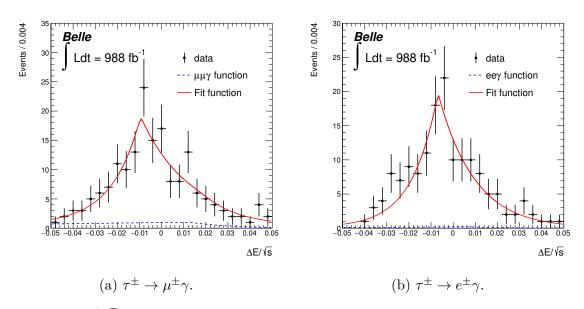


Figure 5.  $\Delta E/\sqrt{s}$  distribution in the sideband. The black points with error bars are the data and red curves show the fit result of the background PDF.

As the background events do not exhibit any peak and are rather flat in the  $M_{\rm bc}$  distribution, a constant function is applicable to  $B(M_{\rm bc})$ . In order to determine the  $B(\Delta E/\sqrt{s})$ distribution, the requirement on  $M_{\rm bc}$  is relaxed until enough statistics have been obtained. The background MC events with  $M_{\rm bc} \in [1.74, 1.83] \,{\rm GeV}/c^2$  for  $\tau^+\tau^-$  events and  $M_{\rm bc} \in [1.60, 1.90] \,{\rm GeV}/c^2$  for  $\mu^+\mu^-\gamma$  events are used in the case of  $\tau^{\pm} \to \mu^{\pm}\gamma$  search. For the  $\tau^{\pm} \to e^{\pm}\gamma$  search, the background MC events with  $M_{\rm bc} \in [1.70, 1.88] \,{\rm GeV}/c^2$  for  $\tau^+\tau^$ events and  $M_{\rm bc} \in [1.73, 1.85] \,{\rm GeV}/c^2$  for  $e^+e^-\gamma$  events are used. The  $\Delta E/\sqrt{s}$  distribution for  $\tau^+\tau^-$  background is described by a sum of Landau and exponential functions for both  $\tau^{\pm} \to \mu^{\pm}\gamma$  and  $\tau^{\pm} \to e^{\pm}\gamma$  searches. The distribution for  $\mu^+\mu^-\gamma$  and  $e^+e^-\gamma$  is described by a sum of Landau and Gaussian functions [5].

The total background PDFs  $(B_0^{\text{tot}}, B_1^{\text{tot}})$  are obtained by combining each background function:

$$B_0^{\text{tot}} = C_0 B_{\tau\tau} + C_1 B_{\mu\mu\gamma}, \qquad (3.3)$$

$$B_1^{\text{tot}} = C_2 B_{\tau\tau} + C_3 B_{ee\gamma}, \tag{3.4}$$

where  $B_{\tau\tau}$ ,  $B_{\mu\mu\gamma}$ , and  $B_{ee\gamma}$  are the PDFs for  $\tau^+\tau^-$ ,  $\mu^+\mu^-$ , and  $e^+e^-\gamma$  background events, and  $C_0$  to  $C_3$  are the free parameters determined by a fit. The fit is performed to the sideband data defined as  $M_{\rm bc} \in [1.60, 1.74] \cup [1.83, 1.97] \,\text{GeV}/c^2$  for the  $\tau^{\pm} \to \mu^{\pm}\gamma$  search and  $M_{\rm bc} \in [1.57, 1.75] \cup [1.85, 2.00] \,\text{GeV}/c^2$  for the  $\tau^{\pm} \to e^{\pm}\gamma$  search. Figure 5 shows  $\Delta E/\sqrt{s}$  distributions in the sideband. After performing the fit, we obtain  $C_0 = 19.3 \pm 1.8$ ,  $C_1 = 1.0 \pm 0.7$  for the  $\tau^{\pm} \to \mu^{\pm}\gamma$  search, and  $C_2 = 19.7 \pm 1.9$ ,  $C_3 = 0.2 \pm 0.7$  for the  $\tau^{\pm} \to e^{\pm}\gamma$  search. The  $\tau^+\tau^-$  background events are dominant for both search channels and consistent with the MC expectation. The expected number of background events is  $5.8 \pm 0.4$  for the  $\tau^{\pm} \to \mu^{\pm}\gamma$  search and  $5.1 \pm 0.4$  for the  $\tau^{\pm} \to e^{\pm}\gamma$  search.

Source	$\tau^{\pm} \to \mu^{\pm} \gamma$	$\tau^\pm \to e^\pm \gamma$
Track reconstruction efficiency	0.7	0.7
Photon reconstruction efficiency	2.0	2.0
Photon energy calibration	3.2	3.2
Integrated luminosity	1.4	1.4
Trigger efficiency	2.1	3.4
Background PDF modeling	3.3	3.7

Table 1. Systematic uncertainties (in %) considered in this analysis.

The total number of observed events is 5 in both the  $\tau^{\pm} \to \mu^{\pm}\gamma$  and  $\tau^{\pm} \to e^{\pm}\gamma$  searches, as shown in figure 4. By using the aforementioned signal and background PDFs, we perform the likelihood fit defined in eq. (3.1). The results of the likelihood fit are  $s = -0.3^{+1.8}_{-1.3}$ ,  $b = 5.3^{+3.2}_{-2.3}$  for  $\tau^{\pm} \to \mu^{\pm}\gamma$ , and  $s = -0.5^{+4.4}_{-3.6}$ ,  $b = 5.5^{+5.2}_{-4.1}$  for  $\tau^{\pm} \to e^{\pm}\gamma$ .

We estimate the systematic uncertainties associated with track and photon reconstruction efficiencies, photon energy calibration, luminosity, trigger efficiencies, and background PDF modeling. A summary of these systematic uncertainties is given in table 1.

The uncertainty in track reconstruction efficiencies is estimated with partially reconstructed  $D^{*+} \rightarrow D^0 \pi^+$ ,  $D^0 \rightarrow K_S^0 \pi^+ \pi^-$  events. The systematic uncertainty of 0.35% is assigned per track, and thus a total uncertainty of 0.7% is estimated for our analysis. The efficiencies of photon reconstruction are estimated with radiative Bhabha events. The efficiencies in MC simulation agree with that in data, and the associated uncertainty is 2.0%. As discussed earlier, the uncertainty due to photon energy calibration is estimated with  $e^+e^- \rightarrow \mu^+\mu^-\gamma$  events, and amounts to 3.2%. The uncertainty in the integrated luminosity is 1.4%. The trigger efficiencies are evaluated by comparing the data sideband and MC simulation, and estimated to be 2.1% for  $\tau^{\pm} \to \mu^{\pm}\gamma$  and 3.4% for  $\tau^{\pm} \to e^{\pm}\gamma$ analysis. These are the uncertainties related to overall signal efficiency. The uncertainty due to background PDF modeling is evaluated by varying the fixed PDF parameters. By changing each of the fixed parameters by  $\pm 1\sigma$ , the number of signal events obtained from the fit is checked, and the relative difference from the nominal value is assigned as the systematic uncertainty. The estimated uncertainty is 3.3% for  $\tau^{\pm} \to \mu^{\pm} \gamma$  and 3.7% for  $\tau^{\pm} \to e^{\pm}\gamma$ . The uncertainties due to limited MC statistics and particle identification are negligible compared to the other uncertainties described above.

#### 4 Result

Since no significant excess of the signal events is observed in data, the upper limits at the 90% confidence level (CL) are evaluated using toy MC simulations. We generate toy signal and background events based on their PDFs while fixing the number of background events  $(\tilde{b})$  and varying the number of signal events  $(\tilde{s})$ . For every assumed  $\tilde{s}$ , 10,000 pseudoexperiments are generated following Poisson statistics with the means  $\tilde{s}$  and  $\tilde{b}$  for signal and background, respectively. In order to obtain the expected (observed) upper limits on the branching fraction at 90% CL, the  $\tilde{s}$  value that gives a 90% probability for  $\tilde{s}$  larger than zero (fitted signal yield) is taken:  $\tilde{s}_{90}$ . The method to incorporate the systematic uncertainties into a branching fraction discussed in ref. [22] is adopted in this analysis: the uncertainties related to overall signal efficiency and background PDF modeling are treated separately. The likelihood defined in eq. (3.1) is convolved with a Gaussian function of width equal to the systematic uncertainty, so the  $\tilde{s}$  and  $\tilde{b}$  values are smeared accordingly. The uncertainties inflate the upper limits on the branching fraction by ~2-3%; this effect is not large and consistent with the past results [5]. The expected upper limits on the branching fraction  $\mathcal{B}(\tau^{\pm} \to \ell^{\pm} \gamma)$  at 90% CL is calculated as  $\mathcal{B}(\tau^{\pm} \to \mu^{\pm} \gamma) < 4.9 \times 10^{-8}$  and  $\mathcal{B}(\tau^{\pm} \to e^{\pm} \gamma) < 6.4 \times 10^{-8}$ . Our expected limits are 1.6–1.8 times more stringent compared to the previous Belle results [5].

The toy MC simulation provides an observed upper limit on signal at the 90% CL as  $\tilde{s}_{90} = 2.8$  ( $\tilde{s}_{90} = 3.0$ ) events from the fit for  $\tau^{\pm} \to \mu^{\pm} \gamma$  ( $\tau^{\pm} \to e^{\pm} \gamma$ ). The observed upper limits on the branching fractions are

$$\mathcal{B}(\tau^{\pm} \to \mu^{\pm} \gamma) < \frac{\tilde{s}_{90}}{2\epsilon N_{\tau\tau}} = 4.2 \times 10^{-8},$$
(4.1)

$$\mathcal{B}(\tau^{\pm} \to e^{\pm}\gamma) < \frac{\tilde{s}_{90}}{2\epsilon N_{\tau\tau}} = 5.6 \times 10^{-8},$$
(4.2)

where  $N_{\tau\tau} = (912 \pm 14) \times 10^6$ , and the signal efficiencies are  $\epsilon = 3.7\%$  and 2.9% for  $\tau^{\pm} \rightarrow \mu^{\pm}\gamma$  and  $\tau^{\pm} \rightarrow e^{\pm}\gamma$ , respectively.

#### 5 Summary

In this paper, a search conducted for the charged-lepton-flavor-violating decays,  $\tau^{\pm} \to \mu^{\pm} \gamma$ and  $\tau^{\pm} \to e^{\pm} \gamma$ , at the Belle experiment is reported. It uses 988 fb<sup>-1</sup> of data, about twice the size used in the previous Belle analysis [5]. In addition, requirements with new observables of energy asymmetry and beam-energy-constrained mass are introduced to further reduce background events. The selection is optimized by taking into account the different tag-side modes to maximize search sensitivities. Lastly, the photon energy is calibrated using radiative muon events. Thanks to those improvements and 1.9 times data, our expected limits are 1.6–1.8 times more stringent compared to the previous Belle results [5]. With the absence of signal in any modes, the upper limits are set on branching fractions:  $\mathcal{B}(\tau^{\pm} \to \mu^{\pm} \gamma) < 4.2 \times 10^{-8}$  and  $\mathcal{B}(\tau^{\pm} \to e^{\pm} \gamma) < 5.6 \times 10^{-8}$  at the 90% confidence level. The observed limit on the  $\tau^{\pm} \to \mu^{\pm} \gamma$  decay is the most stringent to date.

#### Acknowledgments

We thank the KEKB group for the excellent operation of the accelerator; the KEK cryogenics group for the efficient operation of the solenoid; and the KEK computer group, and the Pacific Northwest National Laboratory (PNNL) Environmental Molecular Sciences Laboratory (EMSL) computing group for strong computing support; and the National Institute of Informatics, and Science Information NETwork 5 (SINET5) for valuable network support. We acknowledge support from the Ministry of Education, Culture, Sports, Science, and Technology (MEXT) of Japan, the Japan Society for the Promotion of Science (JSPS) including in particular the Grant-in-Aid for Scientific Research (A) 19H00682, and the Tau-Lepton Physics Research Center of Nagoya University; the Australian Research Council including grants DP180102629, DP170102389, DP170102204, DP150103061, FT130100303; Austrian Federal Ministry of Education, Science and Research (FWF) and FWF Austrian Science Fund No. P 31361-N36; the National Natural Science Foundation of China under Contracts No. 11435013, No. 11475187, No. 11521505, No. 11575017, No. 11675166, No. 11705209; Key Research Program of Frontier Sciences, Chinese Academy of Sciences (CAS), Grant No. QYZDJ-SSW-SLH011; the CAS Center for Excellence in Particle Physics (CCEPP); the Shanghai Pujiang Program under Grant No. 18PJ1401000; the Shanghai Science and Technology Committee (STCSM) under Grant No. 19ZR1403000; the Ministry of Education, Youth and Sports of the Czech Republic under Contract No. LTT17020; Horizon 2020 ERC Advanced Grant No. 884719 and ERC Starting Grant No. 947006 "InterLeptons" (European Union); the Carl Zeiss Foundation, the Deutsche Forschungsgemeinschaft, the Excellence Cluster Universe, and the VolkswagenStiftung; the Department of Atomic Energy (Project Identification No. RTI 4002) and the Department of Science and Technology of India; the Istituto Nazionale di Fisica Nucleare of Italy; National Research Foundation (NRF) of Korea Grant Nos. 2016R1D1A1B01010135, 2016R1-D1A1B02012900, 2018R1A2B3003643, 2018R1A6A1A06024970, 2018R1D1A1B07047294, 2019K1A3A7A09033840, 2019R1I1A3A01058933; Radiation Science Research Institute, Foreign Large-size Research Facility Application Supporting project, the Global Science Experimental Data Hub Center of the Korea Institute of Science and Technology Information and KREONET/GLORIAD; the Polish Ministry of Science and Higher Education and the National Science Center; the Ministry of Science and Higher Education of the Russian Federation, Agreement 14.W03.31.0026, and the HSE University Basic Research Program, Moscow; University of Tabuk research grants S-1440-0321, S-0256-1438, and S-0280-1439 (Saudi Arabia); the Slovenian Research Agency Grant Nos. J1-9124 and P1-0135; Ikerbasque, Basque Foundation for Science, Spain; the Swiss National Science Foundation; the Ministry of Education and the Ministry of Science and Technology of Taiwan; and the United States Department of Energy and the National Science Foundation.

**Open Access.** This article is distributed under the terms of the Creative Commons Attribution License (CC-BY 4.0), which permits any use, distribution and reproduction in any medium, provided the original author(s) and source are credited.

#### References

- OPAL collaboration, Measurement of the Michel parameters in leptonic tau decays, Eur. Phys. J. C 8 (1999) 3 [hep-ex/9808016] [INSPIRE].
- [2] A. Brignole and A. Rossi, Anatomy and phenomenology of μ-τ lepton flavor violation in the MSSM, Nucl. Phys. B 701 (2004) 3 [hep-ph/0404211] [INSPIRE].
- [3] L. Calibbi, A. Faccia, A. Masiero and S.K. Vempati, Lepton flavour violation from SUSY-GUTs: where do we stand for MEG, PRISM/PRIME and a super flavour factory, Phys. Rev. D 74 (2006) 116002 [hep-ph/0605139] [INSPIRE].

- [4] J.R. Ellis, J. Hisano, M. Raidal and Y. Shimizu, A new parametrization of the seesaw mechanism and applications in supersymmetric models, *Phys. Rev. D* 66 (2002) 115013
   [hep-ph/0206110] [INSPIRE].
- [5] BELLE collaboration, New search for  $\tau \to \mu\gamma$  and  $\tau \to e\gamma$  decays at Belle, Phys. Lett. B 666 (2008) 16 [arXiv:0705.0650] [INSPIRE].
- [6] BABAR collaboration, Searches for lepton flavor violation in the decays  $\tau^{\pm} \rightarrow e^{\pm}\gamma$  and  $\tau^{\pm} \rightarrow \mu^{\pm}\gamma$ , Phys. Rev. Lett. **104** (2010) 021802 [arXiv:0908.2381] [INSPIRE].
- [7] S. Kurokawa and E. Kikutani, Overview of the KEKB accelerators, Nucl. Instrum. Meth. A 499 (2003) 1 [INSPIRE].
- [8] T. Abe et al., Achievements of KEKB, PTEP 2013 (2013) 03A001 [INSPIRE].
- [9] BABAR collaboration, Time-integrated luminosity recorded by the BABAR detector at the PEP-II e<sup>+</sup>e<sup>-</sup> collider, Nucl. Instrum. Meth. A 726 (2013) 203 [arXiv:1301.2703] [INSPIRE].
- [10] BELLE collaboration, *Physics achievements from the Belle experiment*, *PTEP* **2012** (2012) 04D001 [arXiv:1212.5342] [INSPIRE].
- [11] BELLE collaboration, The Belle detector, Nucl. Instrum. Meth. A 479 (2002) 117 [INSPIRE].
- S. Jadach, B.F.L. Ward and Z. Was, The precision Monte Carlo event generator KK for two fermion final states in e<sup>+</sup>e<sup>-</sup> collisions, Comput. Phys. Commun. 130 (2000) 260
   [hep-ph/9912214] [INSPIRE].
- [13] S. Jadach, E. Richter-Was, B.F.L. Ward and Z. Was, Monte Carlo program BHLUMI-2.01 for Bhabha scattering at low angles with Yennie-Frautschi-Suura exponentiation, Comput. Phys. Commun. 70 (1992) 305 [INSPIRE].
- [14] F.A. Berends, P.H. Daverveldt and R. Kleiss, Monte Carlo simulation of two photon processes. 2. Complete lowest order calculations for four lepton production processes in electron positron collisions, Comput. Phys. Commun. 40 (1986) 285 [INSPIRE].
- [15] D.J. Lange, The EvtGen particle decay simulation package, Nucl. Instrum. Meth. A 462 (2001) 152 [INSPIRE].
- [16] R. Brun et al., GEANT 3.21, CERN-DD-EE-84-1, CERN, Geneva, Switzerland (1984).
- [17] BELLE collaboration, A detailed test of the CsI(Tl) calorimeter for BELLE with photon beams of energy between 20 MeV and 5.4 GeV, Nucl. Instrum. Meth. A 441 (2000) 401
   [INSPIRE].
- [18] A. Abashian et al., Muon identification in the Belle experiment at KEKB, Nucl. Instrum. Meth. A 491 (2002) 69 [INSPIRE].
- [19] K. Hanagaki, H. Kakuno, H. Ikeda, T. Iijima and T. Tsukamoto, *Electron identification in Belle*, Nucl. Instrum. Meth. A 485 (2002) 490 [hep-ex/0108044] [INSPIRE].
- [20] S. Brandt, C. Peyrou, R. Sosnowski and A. Wroblewski, The principal axis of jets. An attempt to analyze high-energy collisions as two-body processes, Phys. Lett. 12 (1964) 57 [INSPIRE].
- [21] E. Farhi, A QCD test for jets, Phys. Rev. Lett. 39 (1977) 1587 [INSPIRE].
- [22] CLEO collaboration, Update of the search for the neutrinoless decay  $\tau \to \mu\gamma$ , Phys. Rev. D 61 (2000) 071101 [hep-ex/9910060] [INSPIRE].