View Article Online

ChemComm

Chemical Communications

Accepted Manuscript

This article can be cited before page numbers have been issued, to do this please use: S. Dana, C. K. Giri and M. Baidya, *Chem. Commun.*, 2020, DOI: 10.1039/D0CC05438K.



This is an Accepted Manuscript, which has been through the Royal Society of Chemistry peer review process and has been accepted for publication.

Accepted Manuscripts are published online shortly after acceptance, before technical editing, formatting and proof reading. Using this free service, authors can make their results available to the community, in citable form, before we publish the edited article. We will replace this Accepted Manuscript with the edited and formatted Advance Article as soon as it is available.

You can find more information about Accepted Manuscripts in the Information for Authors.

Please note that technical editing may introduce minor changes to the text and/or graphics, which may alter content. The journal's standard <u>Terms & Conditions</u> and the <u>Ethical guidelines</u> still apply. In no event shall the Royal Society of Chemistry be held responsible for any errors or omissions in this Accepted Manuscript or any consequences arising from the use of any information it contains.



rsc.li/chemcomm

Journal Name



COMMUNICATION

Ruthenium(II)-catalyzed amide directed spiroannulation with naphthoquinones: access to spiro-isoindolinone frameworks

Suman Dana, Chandan Kumar Giri, and Mahiuddin Baidya*

Received 00th January 20xx, Accepted 00th January 20xx

DOI: 10.1039/x0xx00000x

www.rsc.org/

Published on 24 September 2020. Downloaded by University of New England on 9/24/2020 2:30:19 PM

A mild ruthenium(II)-catalyzed spiroannulation between benzamides and naphthoquinones is developed for succinct synthesis of biologically relevant spiro-isoindolinone scaffolds. A base promoted transannulation of spirocyclic products *en route* to valuable benzo[*b*]phenanthridinetriones in good yields has also been accomplished.

Spirocyclic frameworks are synthetically attractive targets owing to their unique structural and chemical features.¹ Especially, molecules embedded with azaspirocycles are valuable as they are prevalent structural backbone in copious natural products and synthetic bioactive molecules (Figure 1).²

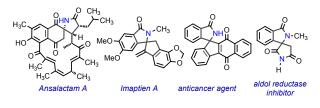


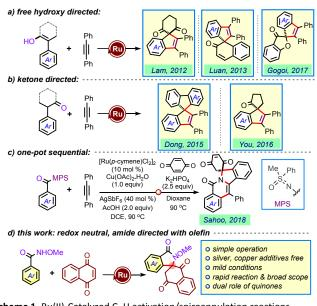
Figure 1. Biologically important spiroisoindolinone derivatives.

Further, the innate strain on the quaternary carbon center in a spirocycle can be exploited, enabling them as pivotal synthetic intermediates for the construction of various important heterocyclic architectures.^{2a,b,k} Thus, engineering modular strategies for systematic tailoring of these scaffolds is a highly coveted area of research.

Over the past decades, site-selective inert C–H bond activaion/functionalization reactions have burgeoned as a utopian maneuver to inflate molecular complexity of simple organic molecules.^{3,4} In this vein, Ru(II)-catalysts have attracted significant attention owing to its inexpensive nature and unique reactivity particularly under the assistance of weak coordination.^{4,5} Construction of spirocycles has also been accomplished under Ru(II)-catalysis, however, such

Electronic Supplementary Information (ESI) available: [details of any supplementary information available should be included here]. See DOI: 10.1039/x0xx00000x

transformations are rather limited and mostly confined to internal alkynes as coupling partners.⁶ One of the earliest examples was reported by Lam group, where spiroindenes were prepared by coupling of aryl-substituted 1,3-dicarbonyl compounds with internal alkynes (Scheme 1a).^{6a} Later, Luan and Gogoi groups independently disclosed strategies for the



Scheme 1. Ru(II)-Catalyzed C–H activation/spiroannulation reactions.

synthesis of spiroindenes by exploiting phenolic -OH functionality as the directing group (Scheme 1a).^{6b,c} Strategic designing of weakly coordinating carbonyl directed C–H activation/annulation cascade for the construction of spiro-carbocycles has also been demonstrated by the groups of Dong and You (Scheme 1b).^{6d,e} Recently, Sahoo group illustrated a useful one-pot sequential two-fold C–H activation/annulation strategy to make spiro-isoquinolones (Scheme 1c).^{6f} Despite these progresses, the synthesis of aza-spirocycles utilizing simple amide as a directing group under Ru(II)-catalysis is still obscure.

Herein we report an amide assisted *ortho*-C–H bond activation/spiroannulation cascade of arenes with naphthoquinones, offering a range of biologically relevant

^{a.} Department of Chemistry, Indian Institute of Technology Madras, Chennai 600 036, Tamil Nadu, India. E-mail: mbaidya@iitm.ac.in.

COMMUNICATION

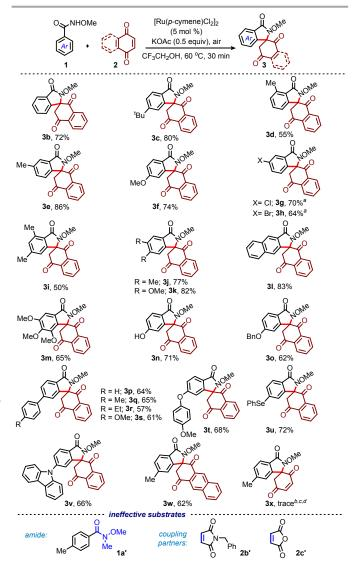
spiro-isoindolinone analogues in high yields (Scheme 1d). The strategy enables a rapid spirocyclization under mild, silveradditive free conditions, and possesses ample scope tolerating various common organic functionalities.

Table 1. Optimization of spiroannulation reaction^a [Ru(p-cymene)Cl₂]₂ (5 mol %) KOAc (0.5 equiv), air -3CH₂OH, 60 °C, 30 min deviation from standard conditions entry 3a (%) 1 84 none 2 DMF, DCE, or THF instead of TFE NP 3 MeOH, HFIP, or TCE instead of TFE <10/66/29 4 H₂O or AcOH instead of TFE NR 5 NaOAc, K₂CO₃, or K₃PO₄ instead of KOAc 73/<5/<5 6 at room temperature or 80 °C 38^b/35 7 without [Ru(p-cymene)Cl₂]₂ or KOAc trace [Ru(p-cymene)(OAc)₂] instead of 8 52° [Ru(p-cymene)Cl₂]₂ 9 Pd(OAc)₂ or [Cp*IrCl₂]₂ instead of trace [Ru(p-cymene)Cl₂]₂ 10 reaction in 1.5 mmol scale 76^d

^aReaction conditions: **1a** (0.15 mmol, 1.0 equiv), **2a** (1.2 equiv), [Ru(*p*-cymene)Cl₂]₂ (5 mol %), KOAc (0.5 equiv), TFE (0.3 mL), air at 60 °C for 30 min. ^bReaction was performed for 24 h. ^c10 mol % of catalyst was used. ^dReaction time was 1 h. TFE: trifluoroethanol; DCE: 1,2-dichloroethane; HFIP: hexafluoroisopropanol; TCE: 2,2,2-trichloroethanol; NP: complex reaction mixture with no product formation; NR: no reaction with recovery of starting materials.

We initiated our investigation following the bench-mark reaction between benzamide 1a and 1,4-naphthoquinone 2a (Table 1). We considered hydroxamic acid ester as the suitable choice of benzamide, contemplating its aptitude of performing C-H activation under mild conditions and innate electronic feature of acting as an internal oxidant.⁷ When **1a** was treated with 2a in the presence of KOAc (0.5 equiv) base in 2,2,2trifluoroethanol (TFE) solvent at 60 °C, we observed the selective formation of spirocyclic isoindolinone 3a in 84% yield within 30 minutes (Table 1, entry 1). Solvent played a decisive role in this catalytic reaction. Aprotic solvent such as DMF, DCE, and THF generated a complex mixture without any product formation (entry 2). The acidity of protic solvents has a tangible impact; methanol could only provide <10% of 3a, while comparatively more acidic HFIP and TCE rendered 66% and 29% yields of product, respectively (entry 3). However, reaction was unsuccessful in water and acetic acid (entry 4). The change of base from KOAc to NaOAc, K₂CO₃, or K₃PO₄ gave inferior results (entry 5). The reaction was sluggish at room temperature and 3a was formed in reduced yield even after prolonging the reaction time (entry 6). At higher temperature, addition of solvent to the naphthoquinone 2a was predominant, albeit 3a was formed in 35% yield (entry 6). Control experiments revealed that the presence of Ru(II)-catalyst and KOAc base were necessary for the product formation (entry 7). Of note, [Ru(p-cymene)(OAc)₂] catalyst can also catalyzed the reaction, however, product 3a was isolated in reduced yield (entry 8).

Other transition-metal catalysts such as $Pd(QAc)_{2e}$ and $[Cp*IrCl_2]_2$ did not showcase fruitfuloresults/[entrop439]). Satisfyingly, the reaction was scaled up to 1.5 mmol and the desired spiroisoindolinone **3a** was isolated in 76% yield (entry 10).



Reaction conditions: **1** (0.15 mmol, 1.0 equiv), **2** (1.2 equiv), $[Ru(p-cymene)Cl_2]_2$ (5 mol %), KOAc (0.5 equiv), TFE (0.3 mL), air, at 60 °C. *a*Reaction time was 3 h. *b*the reaction was performed under air for 6 h. ^cAdditional 50 mol % Cu(OAc)₂.H₂O was added and reaction was continued for 6 h. *a*The reaction was performed under oxygen atmosphere for 6 h.

Scheme 2. Scope of the Ru(II)-catalyzed spirocyclization reaction.

Having acquired the reaction conditions in hand, we next focused to examine the substrate compatibility with various benzamides (Scheme 2). The protocol was found quite general with a series of hydroxamic acid esters consisting of diverse common organic functional groups. Unsubstituted benzamide along with its alkyl or methoxy group substituted variants furnished good to high yields of corresponding spiroisoindolinones (**3b–f**). Synthetically modifiable halogen substituents remained untouched during spirocycle formation, providing **3g** and **3h** in 70% and 64% yields, respectively. Disubstituted benzamides along with 2-naphthoic acid derived

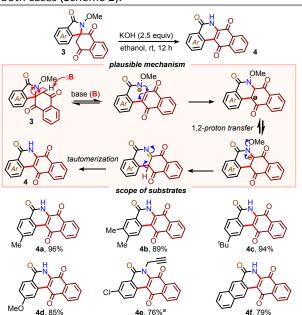
Journal Name

Published on 24 September 2020. Downloaded by University of New England on 9/24/2020 2:30:19 PM

Journal Name

COMMUNICATION

amide were also equally compatible to give **3i–I** in high yields. Sterically hindered 3,4,5-trimethoxybenzoic acid derived amide also effectively participated in the reaction, delivering 65% yield of 3m. Delightfully, the reaction conditions tolerated free hydroxy group in the aromatic ring to offer **3n** in 71% yield. Common protecting group such as benzyl group (3o) also remained intact under the reaction conditions. The synthetic method was also fruitful with a range of biphenyl-derived benzamides, offering desired spiroisoindolinones 3p-s in good yields. Aryl ether, aryl selenoether, and heterocyclic carbazole substituted benzamides could be effectively converted to spirocycles 3t-v in high yields (66-72%). Noticeably, the protocol can also exert 1,4-anthraquinone as a coupling partner to fabricate polyaromatic variant of spirocycle 3w in 62% yield. However, spirocyclization with parent 1,4-benzoquinone turned out unsuccessful under the standard reaction conditions. The presence of additional amount of copper acetate or molecular oxygen also did not improve the reaction outcome. The reaction was not effective with Weinreb amide (1a'), signifying the importance of free N-H bond in this reaction. Further, employment of maleimide (2b') and maleic anhydride (2c') as coupling partners did not lead to any product formation and we have recovered unreacted starting materials for both cases (Scheme 2).

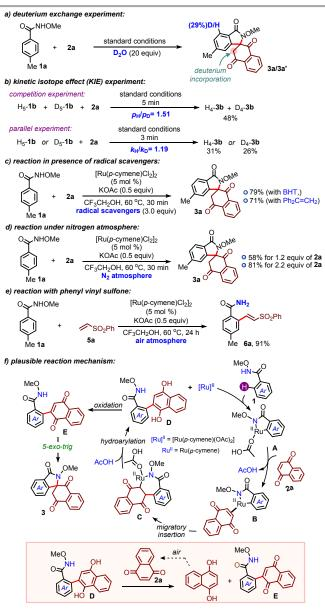


Reaction conditions: **3** (0.2 mmol), KOH (2.5 equiv), ethanol (1.0 mL), rt, 12 h, air. ^aIsolated and characterized after *N*-propargylation owing to solubility issue.

Scheme 3 . Synthesis of benzo[<i>b</i>]phenanthridine-5,7,12(<i>6H</i>)-triones.

As pointed out in the preceding section, the spirocyclic products are high-value intermediates for valuable synthetic transformations. Indeed, when product 3a was exposed to ethanolic KOH solution at room temperature, a base promoted transannulation cascade involving spirocyclic ring opening, 6endo-trig cyclization, N-O bond cleavage, and subsequent tautomerization was observed, producing the benzo[b]phenanthridine-5,7,12(6H)-trione 4a in almost Notably, quantitative yield (Scheme 3). benzo[b]phenanthridine-5,7,12(6H)-triones have recently introduced as a novel small molecule ROS-generators, in vitro

study of which displayed effective functioning_{Artialgainst} methicillin-resistant Staphylococcus auPeus1((MRSA)) Strains¹⁸ Further, functionalized quinones offer the necessary redoxactive set up for various redox-processes in biological system.⁹ This transannulation strategy was amenable to electrondonating alkyl, alkoxy, and electron-withdrawing chloro variants of isoindolinones, affording products **4b**–**e** in excellent yields (Scheme 2). The strategy was also effective to fabricate a polyaromatic dibenzo[*b*,*j*]phenanthridinetrione **4f** in 79% yield from naphthoic acid derived spirocycle (Scheme 3).



Scheme 4. Mechanistic studies and reaction mechanism.

To gain mechanistic insights of the catalytic process, we have performed a set of control experiments. Deuterium exchange experiment displayed 29% deuterium incorporation in **3a**, implying a reversible C–H metalation process (Scheme 4a). Both competition KIE experiment ($p_H/p_D^{\sim}1.51$) and parallel KIE experiment ($k_H/k_D^{\sim}1.19$) suggested that the C–H bond cleavage is possibly not the rate limiting step (Scheme 4b). In presence of

COMMUNICATION

radical scavengers, product 3a was also formed in significant amount, which refutes the involvement of a single electron transfer (SET) process (Scheme 4c). When we studied the reaction strictly under nitrogen atmosphere using 1.2 equivalents of 2a, the yield of 3a was reduced to 58% and a higher yield of 81% was obtained when 2.2 equivalents of 2a was employed (Scheme 4d). In similar to Scheme 2, we did not observe the cleavage of labile N-O bond in both cases. In contrast, when vinyl sulfone 5a was considered as reaction partner, we found exclusive Heck-type olefination product 6a with N-O bond cleavage (Scheme 4e). These observations demonstrate that this catalytic spirocyclization is unique where the oxidation state of the Ru(II)-catalyst remains unchanged.

Based on the results of the control experiments a plausible reaction mechanism is elucidated in Scheme 4. Benzamide (1) can undergo ortho-C-H metalation to form metallacycle A, which experiences migratory insertion with naphthoquinones to give key intermediate C (Scheme 4f). At this stage, hydroarylation at quinone double bond leads to intermediate D, which then could spontaneously oxidize to quinone analogue E under aerobic conditions.¹⁰ Michael addition onto activated quinone double bond in 5-exo-trig fashion can produce a spirocyclic isoindolinone 3. Notably, both quinone and air are playing crucial roles in this process to drive the high yields of products. Most likely, the intermediate D is oxidized to intermediate E with naphthoguinone 2a and reduced 1,4naphthalenediol is reoxidized to 2a by air (Scheme 4f).¹⁰

In conclusion, we have disclosed a Ru(II)-catalyzed oxidative annulation reaction between easily accessible hydroxamic acid esters and naphthoquinones to construct diverse spiroisoindolinones. The protocol is operationally simple, proceeds under mild conditions, and offers products in high yields. mechanistic studies revealed a reversible Preliminary metalation process to be involved, where C-H bond cleavage is possibly not the rate limiting step and naphthoquinone plays a dual role of reagent as well as oxidant. The spirocyclic products, upon exposure to ethanolic KOH, smoothly transformed to benzo[b]phenanthridine-5,7,12(6H)-triones, a novel class of molecule ROS-generators. redox-active small Further explorations on C-H activation/annulation cascades to fabricate heteroatom-bearing spirocycles are ongoing in our laboratory.

Conflicts of interest

There are no conflicts to declare.

Acknowledgement

We gratefully acknowledge CSIR India (02(0369)/19/EMR-II) for financial support. S.D. thanks IIT Madras for HTRA. CKG thanks UGC for JRF. We also thank the Department of Chemistry, IIT-Madras for instrumental facilities. M.B. thanks IIT Madras for the support through Institute Research Development Award (IRDA).

References

(1) (a) K. Undheim, Synthesis, 2014, 46, 1957; (b) E. M. Carreira and T. C. Fessard, Chem. Rev., 2014, 114, 8257; (c) Y. Zheng, C. M. Tice and S. B. Singh, Bioorg. Med.

Chem. Lett., 2014, 24, 3673; (d) L. K. Smith and I. R. Baxendale, Org. Biomol. Chem. 2015, 13, 9907; (e) M. J. James, P. O'Brien, R. J. K. Taylorand M. B. J. Sworth Chemic - Eur. J., 2016, 22, 2856; (f) S. Kotha, N. R. Panguluri and R. Ali, Eur. J. Org. Chem., 2017, 5316

(2) (a) D. J. Dunham and R. G. Lawton, J. Am. Chem. Soc., 1971, 93, 2075; (b) R. E. Ireland and J. P. Daub, J. Org. Chem., 1983, 48, 1303; (c) G. R. Dake, M. D. B. Fenster, P. B. Hurley and B. O. Patrick, J. Org. Chem., 2004, 69, 5668; (d) K. Kong, Z. Moussa and D. Romo. Org. Lett., 2005. 7, 5127: (e) J. D. Eckelbarger, J. T. Wilmot and D. Y. Gin, J. Am. Chem. Soc., 2006, 128, 10370; (f) T. R. Ibarra-Rivera, R. Gámez-Montaño and L. D. Miranda, Chem. Commun., 2007, 3485; (g) A. Adrien, H. J. Gais, F. Köhler, J. Runsink and G. Raabe, Org. Lett., 2007, 9, 2155; (h) J. A. Burkhard, B. Wagner, H. Fischer, F. Schuler, K. Müller and E. M. Carreira, Angew. Chem. Int. Ed., 2010, 49, 3524; (i) M. C. P. Yeh, C. W. Fang and H. H. Lin, Org. Lett., 2012, 14, 1830; (j) K. J. Xiao, J. M. Luo, X. E. Xia, Y. Wang and P. Q. Huang, Chem. - Eur. J., 2013, 19, 13075; (k) C. X. Zhuo, Q. F. Wu, Q. Zhao, Q. L. Xu and S. L. You, J. Am. Chem. Soc., 2013, 135, 8169; (I) D. Kalaitzakis, E. Antonatou and G. Vassilikogiannakis, Chem. Commun., 2014. 50, 400: (m) E. Martinand-Lurin, R. Gruber, P. Retailleau, P. Fleurat-Lessard and P. Dauban, J. Org. Chem., 2015, 80, 1414; (n) K. M. Gayler, K. M. Lambert and J. L. Wood, Tetrahedron, 2019, 75, 3154.

(3) Selected reviews on C-H bond activation reactions: (a) C. Li, Acc. Chem. Res., 2009, 42, 335; (b) J. Wencel-Delord, T. Dröge, F. Liu and F. Glorius, Chem. Soc. Rev., 2011, 40, 4740; (c) K. M. Engle, T.-S. Mei, M. Wasa and J.-Q. Yu, Acc. Chem. Res., 2012. 45, 788; (d) H. M. L. Davies and D. Morton. J. Org. Chem., 2016. 81, 343; (e) C. Y. Huang, H. Kang, J. Li and C. J. Li, J. Org. Chem., 2019, 84, 12705.

(4) Selected reviews on Ru-catalyzed C-H bond activation reactions: (a) P. B. Arockiam, C. Bruneau and P. H. Dixneuf, Chem. Rev., 2012, 112, 5879; (b) S. De Sarkar, W. Liu, S. I. Kozhushkov and L. Ackermann, Adv. Synth. Catal., 2014, 356, 1461; (c) M. P. Drapeau and L. J. Gooßen, Chem. Eur. J., 2016, 22, 18654; (d) G. Duarah, P. P. Kaishap, T. Begum and S. Gogoi, Adv. Synth. Catal., 2019, 361, 654; (e) A. Mandal, S. Dana, D. Chowdhury and M. Baidya, Chem. Asian J., 2019, 14, 4074.

(5) Selected papers on Ru-catalyzed C-H bond activation reactions: (a) S. Warratz, C. Kornhaaß, A. Cajaraville, B. Niepötter, D. Stalke and L. Ackermann, Angew. Chem. Int. Ed., 2015, 54, 5513; (b) P. Nareddy, F. Jordan, S. E. Brenner-Moyer and M. Szostak, ACS Catal., 2016, 6, 4755; (c) J. Zhang, R. Shrestha, J. F. Hartwig and P. Zhao, Nat. Chem., 2016, 8, 2; (d) A. S. Trita, A. Biafora, M. Pichette Drapeau, P. Weber and L. J. Gooßen, Angew. Chem. Int. Ed., 2018, 57, 14580; (e) S. Dana, D. Chowdhury, A. Mandal, F. A. S. Chipem and M. Baidva, ACS Catal., 2018. 8, 10173; (f) A. Mandal, S. Dana, G. Mehta and M. Baidya, Org. Lett., 2019, 21, 5879.

(6) (a) S. Reddy Chidipudi, I. Khan and H. W. Lam, Angew. Chem. Int. Ed., 2012, 51, 12115; (b) J. Nan, Z. Zuo, L. Luo, L. Bai, H. Zheng, Y. Yuan, J. Liu, X. Luan and Y. Wang, J. Am. Chem. Soc., 2013, 135, 17306; (c) P. P. Kaishap, G. Duarah, B. Sarma, D. Chetia and S. Gogoi, Angew. Chem. Int. Ed., 2018, 57, 456; (d) Y. Q. Zhu and L. Dong, J. Org. Chem., 2015, 80, 9973; (e) Y. Zhao, Z. He, S. Li, J. Tang, G. Gao, J. Lan and J. You, Chem. Commun., 2016, 52, 4613; (f) K. Mukherjee, M. Shankar, K. Ghosh and A. K. Sahoo, Org. Lett., 2018, 20, 1914.

(7) R. Y. Zhu, M. E. Farmer, Y. Q. Chen and J. Q. Yu, Angew. Chem. Int. Ed., 2016, 55, 10578.

(8) V. S. Khodade, M. Sharath Chandra, A. Banerjee, S. Lahiri, M. Pulipeta, R. Rangarajan and H. Chakrapani, ACS Med. Chem. Lett., 2014, 5, 777.

(9) (a) P. J. Seaton and S. J. Gould, J. Am. Chem. Soc., 1988, 110, 5912; (b) M. P. Gore, S. J. Gould and D. D. Weller, J. Org. Chem., 1991, 56, 2289; (c) M. C. Cone, C. R. Melville, M. P. Gore and S. J. Gould, 1993, 1058; (d) W. Martin Owton, J. Chem. Soc. - Perkin Trans. 1, 1999, 14, 2409; (e) M. A. Colucci, G. D. Couch and C. J. Moody, Org. Biomol. Chem., 2008, 6, 637; (f) J. Iribarra, D. Vásquez, C. Theoduloz, J. Benites, D. Ríos and J. A. Valderrama, Molecules, 2012, 17, 11616; (g) X. L. Xu and Z. Li, Angew. Chem. Int. Ed., 2017, 56, 8196.

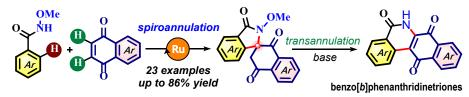
(10) (a) E. A. Couladouros and A. T. Strongilos, Tetrahedron Lett., 2000, 41, 535; (b) J. G. Handique and J. B. Baruah, J. Mol. Catal. A Chem., 2002, 184, 85; (c) C. D. S. Lisboa, V. G. Santos, B. G. Vaz, N. C. De Lucas, M. N. Eberlin and S. J. Garden, J. Ora. Chem., 2011, 76, 5264; (d) E. Yagodkin, K. A. McGarry and C. J. Douglas, Org. Prep. Proced. Int., 2011, 43, 360.

Published on 24 September 2020. Downloaded by University of New England on 9/24/2020 2:30:19 PM

Journal Name

View Article Online DOI: 10.1039/D0CC05438K

Table of Content (TOC)



O rapid reaction with broad scope O simple operation and silver additive free O dual role of quinones